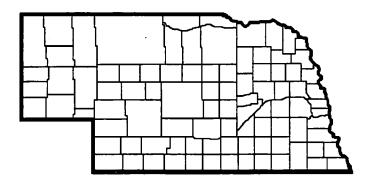
Nebraska Jail Population Report 1994



162323



E. Benjamin Nelson, Governor Allen L. Curtis, Executive Director

Nebraska Commission on Law Enforcement and Criminal Justice

Nebraska Jail Population Report 1994



October 1995

Nebraska Crime Commission P.O. Box 94946 Lincoln, NE 68509 (402) 471-2194 Michael Overton Director Statistical Analysis Center

Nancy Comer Data Entry Clerk Jail Standards Division

In accordance with the Americans with Disabilities Act, the Crime Commission would like to provide reasonable accommodations with respect to persons with disabilities. If you need a reasonable accommodation please contact the Nebraska Crime Commission. Upon request, this publication may be available in other formats.

This report was partially funded by a grant from the Bureau of Justice Statistics (#92-BJ-CX-K0303) for operation of the Statistical Analysis Center (SAC). The views expressed in this report are those of the author and do not represent to the Department of Justice.





Table of Contents

Introduction	. 1
Nebraska Admission and Release Record	. 3
Nebraska Juvenile Admission and Release Record	. 5
Active Jails in Nebraska	
Active Jails in Nebraska - Map	. 9
Tail Population and Hold Characteristics - 1994	11
Average Daily Populations - 1985-1994	15
Outside of Douglas and Lancaster Counties by Race by Sex by Age by Age and Sex by Education by Marital Status by Occupation by Charge Type by Selected Charge Classes Top Charge Groupings by Warrant Status by Custody Status by Length of Hold by Reason Released	21 22 23 24 25 26 27 28 29 30 31 32
1994 Jail Hold Demographics by Sex and Age	35
1994 Jail Hold Demographics by Charge Type	39
1994 Jail Holds by Selected Charge Classes	43

Introduction

The Nebraska Commission on Law Enforcement and Criminal Justice (Crime Commission) is a code level agency under the Governor. It acts as an umbrella agency for various criminal justice related programs as well as meeting various statutory duties. The Commission has nineteen appointed members and the staff cover a broad range of activities. The Nebraska Jail Standards Board is a similarly composed body with responsibilities for developing and implementing minimum standards for the state's secure facilities. The Board is staffed by the Crime Commission's Jail Standards Division.

In addition to operational and physical criteria there are reporting requirements included in the jail standards. The collection and maintenance of complete records provides planning and historical data as well as satisfying a facility's daily and operational needs. The earlier implementation of a standardized admission and release form provided for consistent data across the state. This data is reported to the Jail Standards Division and maintained by the Crime Commission's Statistical Analysis Center (SAC). The database provides a valuable look at jail use and activity within Nebraska. At the time the forms were put in place the facilities in Lancaster and Douglas Counties (including the Omaha City Jail) had in-house automated information systems and were exempted from reporting. It is hoped that they will be able to contribute detailed data in the near future to complete the picture in the state. Since those two counties account for about half of the state's jail admissions the reader is cautioned that the detailed data that follows does not necessarily mirror activity in those communities.

Currently two separate forms are used, one for adults and one for juveniles. Copies of the Nebraska Admission and Release Record and the Nebraska Juvenile Admission and Release Record appear on the following pages. The charge related and demographic data collected on both is consistent but there is additional data pertinent to juvenile issues and juvenile detention that is also collected. Several agencies submit data electronically, by diskette or tape, and others are converting to be able to as computer capabilities expand. Manuals for the completion of the forms, as well as for electronic reporting, are provided to agencies as are the forms themselves.

In addition to planning, research and for use in determining whether or not a facility satisfies jail standards and can meet program needs the data is used for monitoring compliance with certain federal and state juvenile detention initiatives by the Crime Commission's Juvenile Justice Division. The database also includes data reported from the state's secure juvenile facilities but information on those facilities is not included in this report.

Further information or information on individual facilities is available from the Jail Standards Division and the Statistical Analysis Center.

-	PCHONE DECH		Ne	bras	ska A	\dmi:	ssion	and	Rele	ase	Reco	rd		Barrar
						Time		litary)	Date		(Month/D		Facility ID N	
No.			NB0			Admitte	ed		Admitte	ed _	/	_/		
Name		(Last)	(1	First)		(Middle)	•=•		Aliases	5				
Addres	SS	(Street /	P.O.Box)	 		(Cir	y)		(State)	(Zip)		Phone		
										-				
Age	Date of Birth		ith/Day/Year) /	Place Birth	of	(City)	(State or	Country)		Sex	F		Security Num	•
Race	(White/B			nknownj	Ethnic	city	(Yes / No	o) [Marital	(Single	/Married/D	ivorced/Wid	lowed/Separated)	Educ/Yrs
	W												Sep	ŀ
Occup	ation		Empl		- · · · · · ·			Driver Licens	S	(State)		(Number		1 _
Eyes	Hair	Height	Weig	ht	Physica	al Build			Marks o	r Tatto	os			
4	<u> </u>							_						<u> </u>
Additio	nal Infor	mation												
					•				 		,			
			··· <u>-</u> ·											
				_										
			nder (in ord		verity)				-	NOT	E:Info sh	ould reflect	t status at time o	of admission.
	ff Code	•	Descrip	tion			Ту	ce _			dy Statu		-	
(4 diş	gits)			•			(F.M.C	C,W.T)		1) _	Pre- ⁻	Trial		
1)								_		2)_	Sent	enced		
								F-Fe	lony	Warr				
2)								= M-M C-Ci			_Yes		No	
3)									eckend	Arres	ting Offic	cer		
								_	Ì	Arres	ting Ager	ncy	· · ·	
4)								_						<u> </u>
			of a Court ge:				obation '			Admi	tting Offi	cer		
			Day/Year)			f Jurisdi	ction	(Type						
Senter Begin Date	<i>1</i> CE		/ (strict :	3)Ju	venile	4) (Other		
Reaso	on for F			_	<u>''</u> "		<u>,</u> :		- /			Time	. (Mill	itary)
				(Туг	ne)	6) T	empor	ary Re	lease			Releas		
					_	<i>'</i> —	rom CI					Date		ith Day Year)
3)_	ROF	₹			•				ority			Releas	ed/_	/
4)_			Complete						ing Aut			Releas	ing Officer	
5)_	<u> </u>	Respon	sible Per	son		10)	Other_							
Rema	rke												Thui	nbprint
				·,										· - .
											<u> </u>			
	-1 ()					ner's Si	•							
Nebra	iska Co	mmissi	on on La	w En	forcen	ent and	I Crimi	nal Ju	stice / J	lail St	andard	s Divisio)E)	

301 Centennial Mall South: P.O.Box 94946; Lincoln.NF 68509- (402) 471-2194

		N	iebras	ka J	uvenile A	dmi	ssion	and	Rele	ase F	rooss	·d	6
No.	303	7	NB	-	Time		htary)	Date		Month Day		Facility ID	Number
Name	392	(Last)	<u> </u>	First)	Admitte (Middle)	<u> </u>		Aliases	ed		<u>:/</u>		
		·		_					-		•		
Addres	is	(Street i	P.O.Box)		(City	,		(State)	(Zip)		Phone		
Age	Date of Birth	f (Mon _/_	th/Day/Year)	Place Birth	of (City)	(State or	Conutry)		Sex M	F	Social	Security Nu	ımber •
Race					Ethnicity			Driver's I	License	(N	ımberi	(State)	Educ/Yrs
Eyes	B_ Hair	A_ Height	I L Weig		Hispanic: Y_ Physical Build	<u> </u>		Marks o	r Tattoos	 -			
					,5.55.		000/5.	Warks C		,	••		
Additio	nal Infor	mation	•	. ••									
Offens	e(s) Deta	ained Un	ider (in ord	der of sev	erity)			-	NOTE	:Info shou	uld reflect	status at time	of admission.
	f Code		Descrip	tion	•	Typ (F.M.C.	oe wre		How He	eld		•	
1)	G/					(- aa,c.,						ked Area Unlocked	I A
'' —							- F F.	elony		-		Holdover.	
2)	· 						M-N	lisd		Status			
٥١		•						Veekend				e-Adjudic	
3)							- S-St	raffic atus				djudicate	
4)			•	•• ·-					Warran		Yes_	Disposition No.	οn
					or Parole or Pro	bation \	- ∕iolatior	n then	Filed as				<u> </u>
			ge:		(Code)		(Туре	١				nal Compl	
Arrestir	g Office	er			Arresting	Agenc	у		F 7			ile Petitio	
Admitti	ng Ofific	er			Court of	Jurisdic	tion		Filed on	<u> </u>	<u>//</u>	(Mor	th Day/Year)
					1)Co			strict 3	3)Juv	enile 4	4)O	ther	
	Date		Time		Purpos						Taken		
CO													
ŭ		+		-		<u> </u>							
R					,				•				
T													
Reaso	n for R	lelease			· ·						~ ·	(Mi	luary)
	Bono		=	(Type)	6) Te	empora	arv Re	lease			Time Release		riary)
2)_	_ _ Paid	Fine_			7) <u> </u>	-	-	,0000		L	Date		onth/Day/Year,
	_ROR				8)To						Release		/
4)_ 5)			omplete sible Per		9) Ba 10) C						Releasi	ng Officer	
Remai				· · · · · ·						=		The	mեprint
· ·		_											
				J	uvenile's Sigr	nature	: <u></u>						
N'21	den C	·											1
. venra:	жа Сог 301 Сс	mmissic entenni:	on on La al Mall S	w Enfo outh; I	rcement and (P.O.Box 9494	Crimiı 6; Line	nal Jus coln,N	tice / J E 6850	ail Stan 9; (402)	dards 471-21	Divisio 194	n	

Active Jails in Nebraska

Detention needs, like most social issues, adapt over time to meet a communities needs. In the last few years there have been new facilities built as well as some older ones being closed or modified. Not all jurisdictions operate a jail. Many work cooperatively with another facility in the area to provide all or some of their needs. This may address limiting costs for one or more agencies or to satisfy the varying detention needs, such as required separation by age or sex.

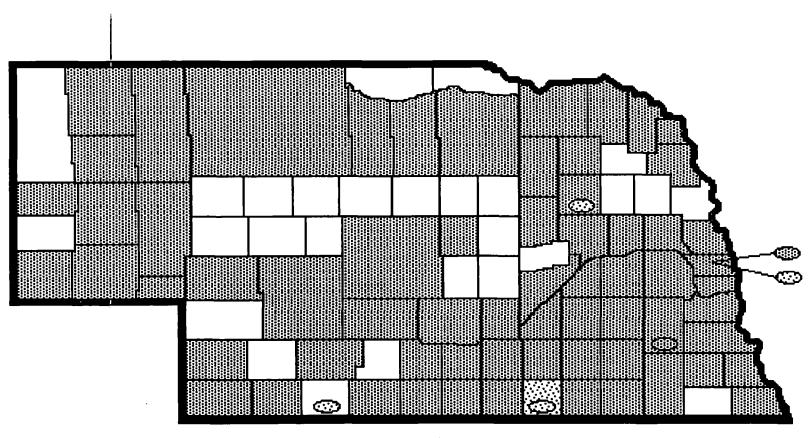
Jail standards classify a facility by the type and length of the holds. Staffing and program requirements vary with the duration of the holds. The current classifications for jails are

Type I	detentions up to 24 hours
Type II	detentions up to 96 hours
Type III	detention length not specified.

There are currently three Type I jails, two Type II and 66 Type III jails in Nebraska, for a total of 71 jails or lockups. County jails are typically Type III while city facilities and smaller county jails usually operate as Type I or II. Although county jails are usually run by the Sheriff there are a few counties that have separate departments of corrections.

	Active Jails and Lockups	
	Number of Facilities	
County Jails	1 Type II 60 Type III	
City Jails	3 Type I 1 Type II	
Department of Corrections	6 Type III	Douglas County Lancaster County (2) Scotts Bluff County Hall County Dodge County
TOTAL	71	

Active Jails in Nebraska



Type I and II Holding Facilities

Type III Detention Facilities

Jail Population and Hold Characteristics - 1994

Approximately 70,000 individuals were held in Nebraska jails in 1994. The average daily population in these facilities was 1941.

Facility	Total Holds	Average Daily Population	Average Length of Stay	Capacity
Adams County Jail	1370	35.6	11.3	_26
Antelope County Jail	118	2.3	7.1	8
Boone County Jail	173	4.8	10.2	6
Box Butte County Jail	490	17.6	13.1	31
Brown County Jail	163	3.0	6.7	8
Buffalo County Jail	1703	35.4	7.6	65
Butler County Jail	150	4.8	11.6	10
Cass County Jail	480	12.2	9.3	18
Cedar County Jail	194	6.4	12.0	20
Chase County Jail	36	0.6	6.3	6
Cherry County Jail	231	9.3	14.6	10
Cheyenne County Jail	297	6.9	8.5	16
Clay County Jail	239	6.0	9.2	8
Colfax County Jail	375	12.6	12.2	14
Custer County Jail	172	8.9	18.9	30
Dakota County Jail	1035	23.1	8.2	48
Dawes County Jail	389	11.8	11.0	17
Dawson County Jail	1172	44.4	13.8	126
Deuel County Jail	20	1.4	26.1	5
Dixon County Jail	171	5.1	10.9	7
Dodge County Jail	1082	28.6	5.7	42
Douglas County Corrections	13128	682.0	21.0	733
Omaha City Jail	15522	32,0	NA	42

Facility	Total Holds	Average Daily Population	Average Length of Stay	Capacity
Dundy County Jail	17	0.5	10.2	2
Fillmore County Jail	113	3.1	10.0	8
Franklin County Jail	54	1.0	7.0	8
Frontier County Jail	71	3.5	18.2	8
Furnas County Jail	91	1.8	7.4	8
Gage CountyJail	545	16.7	11.2	30
Garden CountyJail	52	1.2	8.1	4
Hall County Jail	3779_	94.9	9.2	130
Hamilton County Jail	192	9.6	18.2	36
Harlan County Jail	35	1.1	11.4	4
Hitchcock County Jail	126	5.3	15.5	8
Holt County Jail	239	6.7	10.2	13
Jefferson County Jail	151	6.0	14.5	14
Johnson County Jail	125	2.0	5.7	4
Kearney County Jail	115	2.7	8.7	6
Keith County Jail	616	6.7	3.9	14
Kimball County Jail	105	4.6	15.9	8
Knox County Jail	156	6.9	16.0	16
Lancaster Co. Corrections	9414	196.0	7.6	237
Lancaster Co Airpark	NA	97.0	NA	136
Lincoln County Jail	1424	37.1	9.5	76
Madison County Jail	872	37.5	15.7	35
Norfolk City Jail	455	1.8	1.5	4
Merrick County Jail	176	4.3	8.9	9
Morrill County Jail	184	5.5	11.0	22
Nemaha County Jail	298	4.5	5.5	18
Nuckolls County Jail	90	0.6	2.5	3
Superior City Jail	11	<0.1	1.5	2

Facility	Total Holds	Average Daily Population	Average Length of Stay	Capacity
Otoe County Jail	465	13.5	10.6	18
Phelps County Jail	195	5.6	10.4	8
Pierce County Jail	493	13.7	10.1	14
Platte County Jail	479	21.5	16.4	27
Polk County Jail	111	2.9_	9.5	3
McCook City Jail	298	2.2_	2.7	6
Richardson County Jail	221	5.1	8.4	15
Rock County Jail	25	0.2	3.3	5
Saline County Jail	168	5.1	11.2	6
Sarpy County Jail	4070	155.4	13.9	136
Saunders County Jail	362	11.2	11.3	20
Scotts Bluff County Jail	2126	68.0	11.7	64
Seward County Jail	515	14.2	10.1	28
Sheridan County Jail	454	17.7	14.3	25
Thayer County Jail	72	3.2	16.3	8
Thurston County Jail	306	8.8	10.5	17
Valley County Jail	92	2.8	11.3	10
Washington County Jail	576	10.2	6.5	17
Webster County Jail	47	2.2	17.0	8
York County Jail	576	24.2	15.3	32
TOTAL	69867	1941.2	NA	2637

Average Daily Populations - 1985-1994

Facility	1985	1986	1987	1988	1989	1990	1991	1992	1993	1994
Adams County Jail	19.1	21.8	18.5	19.4	28.9	25.6	24.9	25.5	18.8	35.6
Antelope County Jail	1.9	2.3	1.3	1.8	4.7	3.6	2.9	2.7	2.4	2.3
Boone County Jail	1.0	1.8	1.1	3.2	3.2	3.3	5.3	5.2	5.0	4.8
Box Butte County Jail	11.5	15.3	9.5	10.2	10.3	13.4	14.4	13.6	16.5	17.6
Brown County Jail	1.1	1.5	1.1	1.4	1.3	1.2	1.7	1.8	1.9	3.0
Buffalo County Jail	29.9	31.5	28.9	30.9	44.4	50.2	52.2	53.1	43.1	35.4
Butler County Jail	2.2	2.7	3.6	3.9	4.3	4.9	6.2	5.3	4.1	4.8
Cass County Jail	8.0	7.9	11.7	11.2	10.4	10.7	13.6	11.5	11.3	12.2
Cedar County Jail	2.5	1.2	1.1	1.7	2.8	6.1	8.3	9.6	9.2	6.4
Chase County Jail	0.6	0.3	1.1	1.3	1.2	0.5	0.3	0.9	0.4	0.6
Cherry County Jail	4.9	4.9	4.2	4.0	5.9	7.2	4.3	4.7	6.6	9.3
Cheyenne County Jail	7.9	7.3	5.0_	8.2	7.9	5.2	5.3	8.8	11.1	6.9
Clay County Jail	2.4	2.9	4.7	3.5	4.6	4.2	4.5	3.9	5.8	6.0
Colfax County Jail	5.3	6.6	8.6	10.1	9.6	8.8	10.5	10.7	12.2	12.6
Custer County Jail	3.2	5.9	3.7	4.8	4.3	6.9	6.9	9.9	11.7	8.9
Dakota County Jail	23.8	22.2	26.1	23.8	35.3	50.6	53.9	59.8	25.2	23.1
Dawes County Jail	9.4	8.6	7.6	9.9	8.9	9.5	7.0	10.2	9.9	11.8
Dawson County Jail	24.1	20.8	12.9	16.4	13.7	23.0	33.5	36.0	44.8	44.4

Facility	1985	1986	1987	1988	1989	1990	1991	1992	1993	1994
Deuel County Jail	0.3	1.9	0.3	0.3	0.5	0.5	1.8	1.4	2.2	1.4
Dixon County Jail	1.1	1.9	1.8	1.2	3.4	5.4	7.5	6.3	6.5	5.1
Dodge County Jail	15.6	24.0	32.6	41.6	37.1	43.4	36.4	35.8	31.9	28.6
Douglas County Corrections	339.0	295.0	348.0	436.0	678.0	701.0	589.0	589.0	592.0	682.0
Omaha City Jail	35.0	30.0	32.9	NA	36.0	NA	NA	35.0	30.0	32.0
Dundy County Jail	0.8	1.1	0.3	0.5	0.3	1.9	0.3	0.7	0.5	0.5
Fillmore County Jail	2.7	1.3	1.1	1.3	3.1	2.7	2.1	2.3	2.0	3.1
Franklin County Jail	0.9	0.9	0.8	1.1	1.0	1.1	1.2	2.0	1.0	1.0
Frontier County Jail	1.4	1.6	2.5	3.3	3.9	3.3	4.7	4.6	4.3	3.5
Furnas County Jail	2.1	1.3	0.7	1.2	1.0	2.7	1.2	3.2	1.9	1.8
Gage CountyJail	7.9	12.3	10.1	11.9	18.9	19.5	16.1	15.0	17.5	16.7
Garden CountyJail	0.1	0.6	1.2	0.5	0.7	0.9	0.5	0.8	1.6	1.2
Hall County Jail	62.4	70.7	69.9	66.6	73.0	63.2	68.3	75.0	85.4	94.9
Hamilton County Jail	6.4	3.5	6.6	5.3	6.2	6.6	7.2	8.9	9.3	9.6
Harlan County Jail	1.9	1.9	1.6	1.7	1.6	2.0	0.9	1.4	0.8	1.1
Hitchcock County Jail	5.8	3.8	6.7	5.4	6.4	5.2	4.4	6.3	4.9	5.3
Holt County Jail	3.6	3.3	4.2	4.1	4.8	6.9	3.3	5.8	7.0	6.7
Jefferson County Jail	3.1	3.5	3.7	5.1	4.5	4.6	3.6	4.7	4.7	6.0
Johnson County Jail	2.3	1.7	3.7	3.1	1.9	1.9	2.3	2.8	1.7	2.0
Kearney County Jail	1.2	4.1	3.0	1.3	2.6	2.3	2.2	2.1	1.4	2.7

Facility	1985	1986	1987	1988	1989	1990	1991	1992	1993	1994
Keith County Jail	9.3	8.3	7.7	7.9	10.2	12.5	12.7	10.8	13.9	6.7
Kimball County Jail	3.5	1.5	2.0	3.2	4.7	2.3	3.0	3.6	5.1	4.6
Knox County Jail	4.3	6.7	5.4	6.6	7.1	7.0	8.6	5.2	8.2	6.9
Lancaster Co. Corrections	131.0	156.5	177.5	96.4	NA	118.6	115.0	151.0	156.0	196.0
Lancaster Co Airpark	(both)	(both)	(both)	82.3	NA	94.4	98.6	100.0	97.0	97.0
Lincoln County Jail	34.0	24.3	28.6	25.0	27.9	34.0	34.7	40.7	40.9	37.1
Madison County Jail	22.9	31.4	20.1	27.1	31.7	34.0	31.2	35.1	37.4	37.5
Norfolk City Jail	5.0	5.7	1.3	1.7	1.3	2.3	3.4	2.3	1.7	1.8
Merrick County Jail	4.7	5.2	2.8	4.7	3.7	5.4	3.5	4.4	4.2	4.3
Morrill County Jail	3.1	4.5	2.6	2.7	2.3	4.4	3.0	3.7	4.4	5.5
Nemaha County Jail	7.2_	9.0	8.9	7.0	7.7	7.0	9.2	5.1	4.1	4.5
Nuckolls County Jail	Closed	0.4	0.4	0.3	0.2	0.3	0.3	0.3	0.3	0.6
Superior City Jail	0.1	0.3	<.1	0.1	< 0.1	0.1	0.1	0.1	0.1	<0.1
Otoe County Jail	5.8	6.4	7.5	10.7	8.6	9.2	12.2	10.6	11.9	13.5
Phelps County Jail	4.9	3.8	4.8	4.8	6.7	6.5	- 6.0	8.1	6.8	5.6
Pierce County Jail	2.9	5.6	4.8	6.6	11.7	13.5	14.8	17.9	14.6	13.7
Platte County Jail	16.8	17.5	14.2	18.1	27.7	24.8	21.7	23.2	20.4	21.5
Polk County Jail	0.2	0.2	0.5	0.8	1.0	1.7	2.6	1.8	1.8	2.9
McCook County Jail	0.8	1.4	1.9	2.0	2.6	1.9	1.3	1.5	2.1	2.2
Richardson County Jail	8.8	12.1	10.1	8.6	7.2	9.3	9.0	6.9	5.8	5.1

Facility	1985	1986	1987	1988	1989	1990	1991	1992	1993	1994
Rock County Jail	0.1	0.5	0.1	0.1	0.7	0.3	0.3	0.6	0.5	0.2
Saline County Jail	4.6	2.9	3.7	5.4	6.4	5.5	4.6	2.8	3.5	5.1
Sarpy County Jail	52.7	66.5	56.8	80.6	87.9	44.6	150.1	92.5	163.4	155.4
Saunders County Jail	6.9	6.6	4.5	7.1	8.3	8.6	9.9	10.9	9.0	11.2
Scotts Bluff County Jail	45.5	49.7	45.3	46.6	55.3	61.8	63.9	65.2	65.9	68.0
Seward County Jail	8.3	8.3	9.0	7.4	10.9	13.5	11.5	14.7	11.3	14.2
Sheridan County Jail	13.9	16.4	17.1	17.9	13.7	15.6	13.4	12.0	14.6	17.7
Thayer County Jail	1.6	2.2	2.1	2.3	1.8	2.4	4.6	1.7	3.7	3.2
Thurston County Jail	14.7	8.5	6.1	8.6	9.4	9.7	8.4	8.4	7.5	8.8
Valley County Jail	2.1	1.5	1.5	2.8	3.4	3.7	3.1	4.4	2.7	2.8
Washington County Jail	8.9	8.6	9.0	10.7	13.3	12.9	12.4	12.4	10.7	10.2
Webster County Jail	1.5	1.4	1.5	1.7	3.9	3.1	2.1	2.4	1.4	2.2
York County Jail	21.4	13.8	11.6	15.5	22.7	18.3	14.5	16.2	18.7	24.2

1994 Jail Hold Data and Inmate Demographics Outside of Douglas and Lancaster Counties

The following pages describe the types of admissions and stays as well as the people admitted to jails outside of Douglas and Lancaster Counties in 1994. Detailed data is not available from those counties at this time. The data reflects information collected by law enforcement relative to the admission as well as self-reported demographic data.

The data describes 31,803 holds in these facilities. The admissions may have been for the jurisdiction operating the facility or for other agencies.

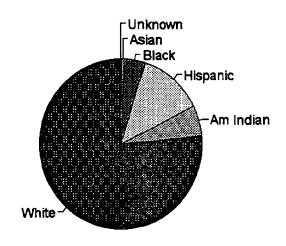
The 'typical' prisoner was

•	white	77%
•	male	84%
•	29 years old	
•	at least a high school graduate	62%
•	single	55%
•	a service worker or unskilled laborer	40%
•	held on a misdemeanor	76%
•	not admitted on a warrant	66%
•	admitted pre-trial	80%
•	held for less than 24 hours	48%
•	released on bond	49%.

1994 Jail Holds by Race

Race	Number	Percent
Unknown	37	0.0
Asian/Pacific Islander	190	0.6
Black	1279	4.0
Hispanic	4134	13.0
American Indian	1829	5.8
White	24334	76.6
TOTAL	31803	100.0

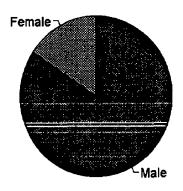
Over three fourths of the admittees were white, accounting by far for the largest proportion of the holds. Over the years the percentage of minority admittees has increased, paralleling the change in demographics in the state outside of the metropolitan areas.



1994 Jail Holds by Sex

Sex	Number	Percent
Female	4979	15.7
Male	26824	84.3
TOTAL	31803	100.0

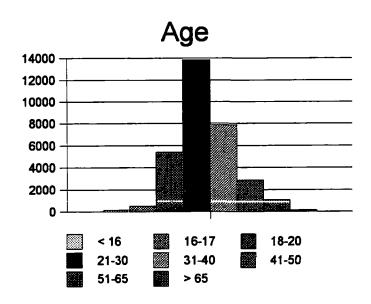
Males still account for the vast majority of jail admissions.



1994 Jail Holds by Age

Age	Number	Percent
unknown	1	0.0
up to 15	125	1.9
16-17	494	1.5
18-20	5385	16.9
21-30	13856	43.5
31-40	7885	24.8
41-50	2860	9.0
51-65	1065	3.4
Over 65	132	0.4
TOTAL	31803	100.0

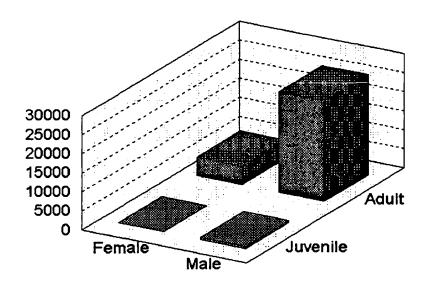
Criminal justice statistics, like other social indicators, often parallel the population and the youthful demographics. Persons aged from 21 to 30 accounted for almost 44 percent of those held. The average age of those admitted was 29.



1994 Jail Holds by Age and Sex

Age and Sex	Number	Percent
Adult Female	4880	15.3
Adult Male	26304	82.7
Juvenile Female	99	0.3
Juvenile Male	520	1.6
TOTAL	31803	100.0

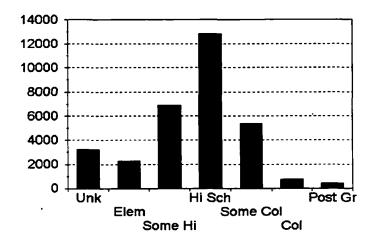
Jail standards have different sight and sound separation requirements relating to the detention of juveniles. The contact between juveniles and adults is restricted by both state and federal standards. Juvenile is used as age seventeen or less.



1994 Jail Holds by Education

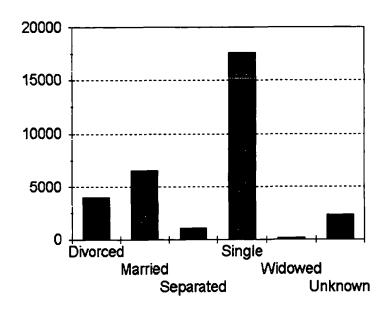
Education	Number	Percent
Unknown	3249	10.2
Elementary	2297	7.2
Some High School	6870	21.6
High School Graduate	12824	40.3
Some College	5343	16.8
College Graduate	777	2.4
Post-Graduate	443	1.4
TOTAL	31803	100.0

Over 60% of the admissions with known education data had at least a high school education.



1994 Jail Holds by Marital Status

Marital Status	Number	Percent
Divorced	4039	12.7
Married	6549	20.6
Separated	1085	3.4
Single	17622	55.4
Widowed	185	0.6
Unknown	2323	7.3
TOTAL	31803	100.0



1994 Jail Holds by Occupation

Occupation	Number	Percent
Unknown	6558	20.6
Armed Services	30	0.1
Clerical	114.	0.4
Craftsman/Skilled Labor	1811	5.7
Disabled	228	0.7
Farmer/Rancher	328	1.0
Housewife	200	0.6
Managerial/Administrative	329	1.0
Professional/Technical	189	0.6
Retired	150	0.5
Sales	344	1.1
Self-Employed	1311	4.1
Service/Unskilled Labor	12619	39.7
Student	823	2.6
Other	6	0.0
Unemployed	6763	21.3
TOTAL	31803	100.0


Of those people admitted with known employment or occupation data, one half were service workers or unskilled labor. Of that same group, over one fourth (26.8%) were unemployed.

1994 Jail Holds by Charge Type

Charge Type	Number	Percent
Civil	188	0.6
Felony	5621	17.7
Misdemeanor	24207	76.1
Other	785	2.5
Unknown	1002	3.2
TOTAL	31803	100.0

The severity of the offense a person is charged with reflects the charges and offense at the time of admission. These could change following an arrest or court appearance. The severity of the offense is important not only to show activity in the community but also in the handling of a prisoner and the planning and procedures of a facility.

About three fourths of the admissions were for misdemeanor, or lesser, charges. This is consistent with other factors such as relatively short stays, no warrants accompanying the admission and the large number of pre-trial admissions.



1994 Jail Holds by Selected Charge Classes

Charge Class	Number	Percent
Drug	987	3.1
DWI	7470	23.5
Fraud	2045	6.4
Against Persons	3249	10.2
Against Property	2852	9.0
Traffic	2051	6.4
Other/Unknown	13149	41.3
TOTAL	31803	100.0

Jail admissions for DWI offenses have always been a large proportion of the total bookings. They still account for almost one out of every four admissions.

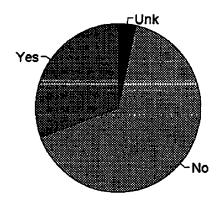
The following gives the top specific charges or charge groupings for 1994. These offenses accounted for 50% of the bookings. A variety of other charges appeared in 1994 but few of the known charges were listed with any significant frequency other than these.

Top Charge Groupings			
Charge/Grouping	Number	Percent	
DWI	7470	23.5	
Failure to Appear	1959	6.2	
Assaults	1829	5.8	
Bad Checks	1739	5.5	
Driving under Suspension	1575	5.0	
Contempt	1368	4.3	

1994 Jail Holds by Warrant Status

Warrant	Number	Percent
Unknown	1101	3.5
No Warrant	20943	65.9
Warrant	9759	30.7
TOTAL	31803	100.0


Two thirds of the people admitted did not have warrants.



1994 Jail Holds by Custody Status

Custody Status	Number	Percent
Unknown	425	1.3
Pre-Trial	25485	80.1
Sentenced	5893	18.5
TOTAL	31803	100.0

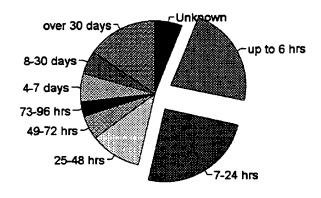
Over three fourths of those held were in a pre-trial status, awaiting trial or possibly booked and held while charges were filed. As with the other data this reflects their status at the time of admission. Throughout a stay, and trial, a prisoner's status might change to serving a sentence. Additionally, someone may be held initially as pre-trial, released and then readmitted as a sentenced prisoner after a trial.



1994 Jail Holds by Length of Hold

Length of Hold	Number	Percent
unknown	1912	6.0
Up to 6 hours	7115	22.4
7-24 hours	8009	25.2
25-48 hours	3536	11.1
49-72 hours	1693	5.3
73-96 hours	1024	3.2
4-7 days	2025	6.4
8-30 days	1618	5.1
over 30 days	4871	15.3
TOTAL	31803	100.0

About half of the people admitted were held for less than a day. This is again consistent with the nature of the offenses and custody status at and with historical data. When looking at average stays and daily populations it must be noted that a small number of long stays, say sentenced prisoners, can significantly affect the hold data.



1994 Jail Holds by Reason Released

Reason Released	Number	Percent
Back to US Military	40	0.1
Bond	15435	48.5
Charges Dropped	146	0.5
CPC	182	0.6
Evaluation	43	0.1
Medical Release	10	0.0
Other	1765	5.6
Paid Fine	1347	4.2
ROR	1036	3.3
Sentence Complete	6980	21.9
Temporary Release	532	1.7
Time Payment	337	1.1
To Arresting Authority	489	1.5
To Corrections	353	1.1
To Immigration	98	0.3
To Other Authority	2553	8.0
To Out of State	188	0.6
To Probation/Parole	115	0.4
To Responsible Person	154	0.5
TOTAL	31803	100.0

Almost half (48.5%) of the releases were a result of bond being posted; again consistent with the pre-trial status and lower severity of charges. The other releases were mostly for the sentence being completed (over one fourth; fine paid, etc) or releases back to various other authorities.

1994 Jail Hold Demographics by Sex and Age

Facility	Total Holds	Adult Holds	Juv Holds	Male Holds	Female Holds	Adult Female	Adult Male	Juv Female	Juv Male
Adams County Jail	1370	1366	4	1102	268	267	1099	1	3
Antelope County Jail	118	116	2	108	10	10	106	0	2
Boone County Jail	173	172	1	151	22	22	150	0	1
Box Butte County Jail	490	470	20	410	80	79	391	1	19
Brown County Jail	163	155	8	133	30	29	126	1	7
Buffalo County Jail	1703	1641	62	1399	304	299	1342	5	57
Butler County Jail	150	149	1	132	18	18	131	0	1
Cass County Jail	480	477	3	418	62	62	415	0	3
Cedar County Jail	194	194	0	183	11	11	183	0	0
Chase County Jail	36	34	2	33	3	3	31	0	2
Cherry County Jail	231	227	4	205	26	26	201	0	4
Cheyenne County Jail	297	288	9	269	28	26	262	2	7
Clay County Jail	239	238	1	115	124	124	114	0	1
Colfax County Jail	375	374	1	320	55	55	319	0	1
Custer County Jail	172	171	1	137	35	35	136	0	1
Dakota County Jail	1035	1034	1	877	158	158	876	0	1
Dawes County Jail	389	367	22	325	64	62	305	2	20

Facility	Total Holds	Adult Holds	Juv Holds	Male Holds	Female Holds	Adult Female	Adult Male	Juv Female	Juv Male
Dawson County Jail	1172	1145	27	1043_	129	126	1019	3	24
Deuel County Jail	20	20	0	20	0	0	20	0	0
Dixon County Jail	171	166	5	156	15	13	153	2	3
Dodge County Jail	1082	1067	15	897	185	184	_ 883	1	14
Dundy County Jail	17	17	0	17	0	0	17	0	0
Fillmore County Jail	113	112	1	94	19	19	93	0	1
Franklin County Jail	54	53	11	45	9	9	44	0	1
Frontier County Jail	71	70	1	69	2	2	68	0	1
Furnas County Jail	91	89	2	74	17	17	72	0	2
Gage CountyJail	545	536	9	477	68	68	468	0	9
Garden CountyJail	52	52	0	45	7_	7	45	0	0
Hall County Jail	3779	3760	19	3144	635	633	3127	2	17
Hamilton County Jail	192	190	2	168	24	24	166	0	2
Harlan County Jail	35	35	0	34	1	1	34	0	0
Hitchcock County Jail	126	124	2	103	23	22	102	1	1
Holt County Jail	239	238	1	203	36	36	202	0	1
Jefferson County Jail	151	147	4	130	21	21	126	0	4
Johnson County Jail	125	124	1	105	20	20	104	0_	1
Kearney County Jail	115	113	2	102	13	13	100	0	2
Keith County Jail	616	536	80	509	107	_85	451	22	58

Facility	Total Holds	Adult Holds	Juv Holds	Male Holds	Female Holds	Adult Female	Adult Male	Juv Female	Juv Male
Kimball County Jail	105	105	0	87	18	18	87	0	0
Knox County Jail	156	149	7	134	22	22	127	0	7
Lincoln County Jail	1424	1401	23	1214	210	207	1194	3	20
Madison County Jail	872	867	5	760	112	110	757	2	3
Norfolk City Jail	455	455	0	377	78	78	377	0	0
Merrick County Jail	176	167	9	159	17	17	150	0	9
Morrill County Jail	184	184	0	157	27	27	157	0	0
Nemaha County Jail	298	298	0	261	37	37	261	0	0
Nuckolls County Jail	90	88	2	87	3	3	85	0	2
Superior City Jail	11	11	0	11	0	0	11	0	0
Otoe County Jail	465	448	17	385	80	78	· 370	2	15
Phelps County Jail	195	189	6	170	25	25	164	0	6
Pierce County Jail	493	482	11	372	121	118	364	3	8
Platte County Jail	479	476	3	433	46	46	430	0	3
Polk County Jail	111	106	5	94	17	16	90	1	4
McCook City Jail	298	290	8	298	0	0	290	0	8
Richardson County Jail	221	221	0	196	25	25	196	0	0
Rock County Jail	25	24	1	24	1	1	23	0	1
Saline County Jail	168	165	3	145	23	23	142	0	3
Sarpy County Jail	4070	3938	132	3372	698	663	3275	35	97

Facility	Total Holds	Adult Holds	Juv Holds	Male Holds	Female Holds	Adult Female	Adult Male	Juv Female	Juv Male
Saunders County Jail	362	355	7	328	34	34	321	0	7
Scotts Bluff Co Jail	2126	2117	9	1766	360	360	1757	0	9
Seward County Jail	515	504	11	436	79	79	425	0	11
Sheridan County Jail	454	448	6	357	97	97	351	0	6
Thayer County Jail	72	71	_ 1	69	3	3	68	0	1
Thurston County Jail	306	306	0	255	51	51	255	0	0
Valley County Jail	92	92	0	88	4	4	88	0	0
Washington County Jail	576	543	33	487	89	82	461	7	26
Webster County Jail	47	47	0	45	2	2	45	0	0
York County Jail	576	570	6	503	73	70	500	3	3

1994 Jail Hold Demographics by Charge Type

Facility	Total Holds	Civil	Felony	Misd	Other	Unknown
Adams County Jail	1370	21	190	1143	16	0
Antelope County Jail	118	0	9	108	1	0
Boone County Jail	173	0	26	137	10	0
Box Butte County Jail	490	6	115	362	7	0
Brown County Jail	163	1	42	119	1	0
Buffalo County Jail	1703	0	230	1369	104	0
Butler County Jail	150	0	21	129	0	0
Cass County Jail	480		103	376	1	0
Cedar County Jail	194	0	36	157	1	0
Chase County Jail	36	0	2	34	0	0
Cherry County Jail	231	0	25	201	5	0
Cheyenne County Jail	297	0	107	182	8	0
Clay County Jail	239	0	31	181	27	0
Colfax County Jail	375	0	64	301	10	0
Custer County Jail	172	0	46	126	0	0
Dakota County Jail	1035	1	139	817	78	0
Dawes County Jail	389	0	107	272	10	0

Facility	Total Holds	Civil	Felony	Misd	Other	Unknown
Dawson County Jail	1172	0	300	835	37	0
Deuel County Jail	20	0	7	12	1	0
Dixon County Jail	171	0	_36	114	21	0
Dodge County Jail	1082	0	113	969	0	0
Dundy County Jail	17	0	7	10	_ 0	0
Fillmore County Jail	113	0	17	94	2	0
Franklin County Jail	54	0	16	35	3	0
Frontier County Jail	71	0	27	42	2	0
Furnas County Jail	91	0	37	51	3	0
Gage CountyJail	545	4	78	460	3	0
Garden CountyJail	52	1	8	39	4_	0
Hall County Jail	3779	10	573	3064	132	0
Hamilton County Jail	192	00	38	151	3	0
Harlan County Jail	35	0	4	29	2	0
Hitchcock County Jail	126	0	43	82	1	0
Holt County Jail	239	0	59	169	<u>11</u>	0
Jefferson County Jail	151	11	26	123	1	0
Johnson County Jail	125	0	10	111	4	0
Kearney County Jail	115	0	22	92	1	0
Keith County Jail	616	0	102	505	6	3

Facility	Total Holds	Civil	Felony	Misd	Other	Unknown
Kimball County Jail	105	0	38	64	3	0
Knox County Jail	156	0	35	119	2	0
Lincoln County Jail	1424	0	317	1085	22	0
Madison County Jail	872	1	243	609	19	0
Norfolk City Jail	455	0	103	331	20	1
Merrick County Jail	176	1	30	144	1	0
Morrill County Jail	184	2	38	143	1	0
Nemaha County Jail	298	1	35	259	3	0
Nuckolls County Jail	90	0	13	76	1	0
Superior City Jail	11	0	1	10	0	0
Otoe County Jail	465	1	67	384	13	0
Phelps County Jail	195	0	28	165	2	0
Pierce County Jail	493	0	78	395	20	0
Platte County Jail	479	2	98	356	23	0
Polk County Jail	111	4	26	67	14	0
McCook City Jail	298	0	106	183	9	0
Richardson County Jail	221	22	51	143	5	0
Rock County Jail	25	1	6	18	0	0
Saline County Jail	168	0	54	113	1	0
Sarpy County Jail	4070	0	635	2437	0	998

Facility	Total Holds	Civil	Felony	Misd	Other	Unknown
Saunders County Jail	362	7	52	300	3	0
Scotts Bluff County Jail	2126	63	293	1729	41	0
Seward County Jail	515	1	79	428	7	0
Sheridan County Jail	454	1	102	350	1	0
Thayer County Jail	72	0	25	46	11	0_
Thurston County Jail	306	36	34	216	20	0
Valley County Jail	92	0	10	77	5	0
Washington County Jail	576	0	115	454	7	0
Webster County Jail	47	0	10	37	0	0
York County Jail	576	0	83	468	25	0

1994 Jail Holds by Selected Charge Classes

Facility	Total Holds	Drug	DWI	Fraud	AgainstPe rsons	Against Property	Traffic	Other/ Unknown
Adams County Jail	1370	16	272	138	149	99	57	639
Antelope County Jail	118	1	40	8	13	8	13	35
Boone County Jail	173	1	25	13	16	12	15	91
Box Butte County Jail	490	29	93	16	61	114	33	144
Brown County Jail	163	5	40	33	14	22	6	43
Buffalo County Jail	1703	39	503	171	152	142	150	546
Butler County Jail	150	8	38	17	18	14	8	47
Cass County Jail	480	25	121	36	60	34	10	194
Cedar County Jail	194	8	78	12	24	15	14	43
Chase County Jail	36	0	7	1	6	1	4	17
Cherry County Jail	231	2	60	7	12	47	27	76
Cheyenne County Jail	297	18	44	27	51	41	8	108
Clay County Jail	239	5	43	18	19	21	9	124
Colfax County Jail	375	21	68	39	47	31	37	132
Custer County Jail	172	3	34	28	23_	20	8	56
Dakota County Jail	1035	45	393	28	96	60	107	306
Dawes County Jail	389	13	153	17	49	78	12	67

Facility	Total Holds	Drug	DWI	Fraud	AgainstPe rsons	Against Property	Traffic	Other/ Unknown
Dawson County Jail	1172	51	256	75	183_	147	74	386
Deuel County Jail	20	4	1	0	2	1	0	12
Dixon County Jail	171	6	31	2	21	17	29	65
Dodge County Jail	1082	25	265	104	68	93	125	402
Dundy County Jail	17	3	3	0	0	6	2	3
Fillmore County Jail	113	10	28	22	3	7	10	33
Franklin County Jail	54	4	13	5	7	9	2	14
Frontier County Jail	71	1	18	10	9	17	4	12
Furnas County Jail	91	10	16	14	9	16	3	23
Gage CountyJail	545	6	212	44	69	58	43	113
Garden CountyJail	52	4	22	5	3	3	4	11
Hall County Jail	3779	127	1106	195	493	321	317	1220
Hamilton County Jail	192	9	49	22	22	16	14	60
Harlan County Jail	35	0	12	1	5	3	0	14
Hitchcock County Jail	126	8	30	9	21	15	10	33
Holt County Jail	239	1	44	37	31	28	19	79
Jefferson County Jail	151	2	72	13	8	18	8	30
Johnson County Jail	125	2	65	8	7	3	11	29
Kearney County Jail	115	9	25	17	19	8	6	31
Keith County Jail	616	27	102	40_	41	46	37	323

Facility	Total Holds		Drug	DWI	Fraud	AgainstPe rsons	Against Property	Traffic	Other/ Unknown
Kimball County Jail	105		10	30	5	17	13	2	28
Knox County Jail	156		0	33	14	23	19	10	57
Lincoln County Jail	1424		69	266_	58	287	225	54	465
Madison County Jail	872		59	187	80	142	108	86	210
Norfolk City Jail	455		30	135	35	65	66	18	106
Merrick County Jail	176		8	34	29	16	16	16	57
Morrill County Jail	184		7	56	14	11	14	24	58
Nemaha County Jail	298		10	95	25	10	24	24	110
Nuckolls County Jail	90		_3	27	12	9	2	1	36
Superior City Jail	11		0	8	0	0	1	1	1
Otoe County Jail	465		7	115	59	31	45	25	183
Phelps County Jail	195		14	70	16	17	14	11	53
Pierce County Jail	493		19	172	37	38	53	45	129
Platte County Jail	479		16	98	21	69	44	20	211
Polk County Jail	111	•	_1	25	10	13	10	5	47
McCook City Jail	298		_6	114	11	60	43	17	47
Richardson County Jail	221		8	44	30	37	16	6	80
Rock County Jail	25		2	9	3	0	3	2	6
Saline County Jail	168		4	38	10	21	29	8	58
Sarpy County Jail	4070	*	0	147	0	0	0	3	3920

Nebraska Commission on Law Enforcement and Criminal Justice

301 Centennial Mall South P.O. Box 94946 Lincoln, NE 68509