JAN 25 1995

#### Dear Reader:

As the national criminal justice statistical agency BJS has a mandate for gathering and analyzing justice system data. This vantage point enables us to study trends from various perspectives.



DOJ photo by Craig Crawford

To achieve an overall national outlook, BJS has forged partnerships with State and local data providers. The ultimate worth of our national statistics depends on the integrity and comparability of data that State and local agencies help us to collect.

This *Update* highlights findings in which data partnerships have proven beneficial:

- BJS provides vauable measures of the trends experienced in corrections, criminal victimization, and adjudication. For example, prison data shed light on practices in community supervision; statistics about drugs gain broader meaning when collected from crime victims, law enforcement agencies, courts, jails, and prisons.
- BJS presents data collected at different levels across a number of years. Our censuses obtain aggregate data from many agencies and serve as bases for surveys that sample individual cases.

Several outstanding data partnerships providing a multilevel view of criminal justice statistics will occur in 1992. Early in the year, BJS will sponsor a census of probation and parole agencies. Conducted by the Bureau of the Census, it will furnish detailed descriptions of probation and parole programs and populations.

Data from a census of State prison facilities conducted in 1990 will be released this spring, as will a Special Report summarizing the responses of prison officials to questions about their drugtesting programs. Also in mid-1992, BJS will publish the first reports from the 1991 survey of State prison inmates.

These examples and our recent publications—see the abstracts on pages 10-11 of this *Update*—capture the national outlook and represent the breadth of reporting and detailed data typical of the BJS national, State, and local partnerships.

Steven D. Dillingham, Ph.D. Director, Bureau of Justice Statistics

January 1992, Vol. I, No. 3, NCJ-133097

#### **Contents**

ACQUISITIONS

**Department of Justice activities** 

Attorney General Barr speaks to police chiefs 1 Office of Justice Programs studies gangs 1

BJS data at a glance

Data summaries from BJS series 2

BJS releases midyear prison population data State and Federal prison populations up 3

Probation and parole data released Probation and parole agencies

Probation and parole agencies supervise 3.2 million U.S. adults 4

Personal and household victimizations down Rates continue decline 5

Statistics on Federal criminal case processing published

Number of Federal drug offenders convicted more than doubles from 1980 to 1990 6

BJS reports on school crime

10,000 students interviewed:
NCVS estimates 400,000 students
are victims of violent crime 7
Drugs and gangs in schools 8

More States join Attorney General's program to improve criminal history records 8

New resources on drug data

Federal drug clearinghouse has toll-free access New catalog highlights data resources 9

**Justice Statistics Clearinghouse** 

Four new BJS books available 10
New reports on corrections and criminal justice spending and staffing published 11

Order form 12

This report was prepared by Marianne W. Zawitz, Tom Hester, Marilyn Marbrook, Yvonne Boston, Rhonda C. Keith, Jayne Pugh, S.S. Ashton, Jr., Steven K. Smith, Patsy A. Klaus, Lisa D. Bastian, Marshall M. DeBerry, Bruce M. Taylor, Carol G. Kaplan, Lawrence A. Greenfeld, Allen J. Beck, Sue A. Lindgren, Linda Ruder, Richard W. Dodge, Louis W. Jankowski, Kristina Rose, Carolyn Campbell, Janet Rosenbaum, and Anita Timrots.

The Assistant Attorney General is responsible for matters of administration and management with respect to the OJP agencies: the Bureau of Justice Assistance, Bureau of Justice Statistics, National Institute of Justice, Office of Juvenile Justice and Delinquency Prevention, and Office for Victims of Crime. The Assistant Attorney General further establishes policies and priorities consistent with the statutory purposes of the OJP agencies and the priorities of the Department of Justice.

#### U.S. Department of Justice National Institute of Justice

This document has been reproduced exactly as received from the person or organization originating it. Points of view or opinions stated in this document are those of the authors and do not necessarily represent the official position or policies of the National Institute of Justice.

Permission to reproduce this and material has been granted by Public Domain/OJP/BJS

U.S. Department of Justice

At the state of th

to the National Criminal Justice Reference Service (NCJRS).

Further reproduction outside of the NCJRS system requires permission of the

## Attorney General William Barr discusses crime trends and promising approaches with police chiefs

In a speech at the International Association of Chiefs of Police conference in Minneapolis on October 7, 1991. Attorney General William P. Barr cited the last decade's success in slowing violent crime rates and increasing the incarceration rate for violent and serious crimes. He also discussed promising approaches for combating drugs and crime.

"There are no pat solutions to the complex problem of criminal violence," he said. "Only an approach combining tough law enforcement with physical, moral, and and educational revitalization of high-crime areas offers the prospect of a safer America."

"Law enforcement sends a clear message about right and wrong, about personal responsibility, and about what a just society expects of its citizens. Our social programs must reinforce that message."



Attorney General William P. Barr

On November 20, 1991, Mr. Barr was confirmed by the U.S. Senate as the 77th Attorney General of the United States. He was Deputy Attorney General in 1990-91.

Previously, he served in the Department of Justice as Assistant Attorney General, Office of Legal Counsel, 1989-90, a position known as "the Attorney General's Lawyer."

From 1982 to 1983, he served on the Domestic Policy staff at the White House. Mr. Barr was in private practice for 9 years, first as an associate (1978-82) and then as a partner (1984-89), with the Washington law firm of Shaw, Pittman, Potts, and Trowbridge.

In 1977-78 he was law clerk to Judge Malcolm Wilkey of the U.S. Court of Appeals for the District of Columbia Circuit.

## Justice agencies target activities by gangs as a priority for action

The nature and scope of gang activities in Illinois was the focus of a field study in Chicago October

24-25, 1991, sponsored by the Office of Justice Programs (OJP).

"One of the most disturbing developments in narcotics trafficking over the past few years is the increased involvement and violence by gangs in the drug trade," said Assistant Attorney General Jimmy Gurulé, who opened the meeting. inviting Illinois officials



Official DOJ photo

Jimmy Gurulé Assistant Attorney General to present successful strategies to prevent, disrupt, and control gang violence and drug trafficking.

Two other OJP gang studies have been held, one in Los Angeles in March and one in Dallas in June, as part of a broader Justice Department initiative to address the growing gang problem and to increase Federal prosecutions of gang activities. OJP agencies have made gang control one of 10 priorities for fiscal 1991 and 1992, allocating more than \$5 million in fiscal 1991.

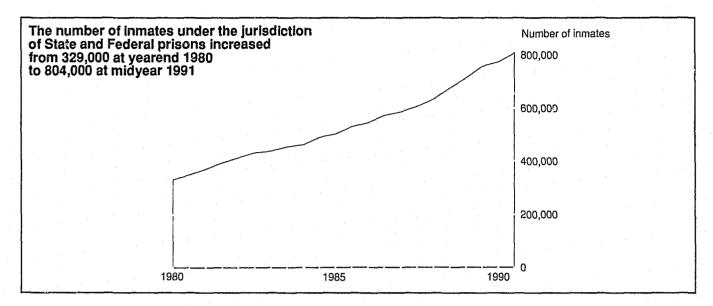
As part of the Justice initiative on gangs, BJS has added questions on gangs to two surveys: the 1991 Survey of State Prison Inmates and, beginning in January 1992, the National Crime Victimization Survey, which conducts interviews with some 100,000 persons each year. BJS is also surveying the State Statistical Analysis Centers on gangs and related activities in the States.

## BJS data at a glance

## The most recent summary data from BJS data series

	Number o victimizati		ent change, -90		Number of inmates	Percent change 1990-91
Fotal rsonal crimes /iolent Fheft usehold crim _arceny	6,009,00 12,975,00	00 00 00 00	-3.9% -3.6 2.5 -6.2 -4.4 -7.3	Total Federal State	804,524 69,504 735,020	6.5% 8.8 6.3
Burglary 5,148,000 Motor vehicle theft 1,968,000		00	-3.8 8.1	Mid-1990 local jail inmate counts up		
	Household periencing	s ex- Pero	ent change, 3-90		Number of inmates	Percent change mid-'89 to mid-'9
tal number	26,652,0	00	-3.4%	One-day count	405,320	2.5%
useholds	23.7	%		Average daily population	408,075	5.5
88: State (	courts incard	erate 7 i	n 10 felons	1990; Recor	d highs in pro	obation and par
ense		ercent carcerated	Median sentence	Probation	Number of probationers	Percent change 1989-90
\   rder pe bbery	667,366 9,340 15,562 37,432	<b>69%</b> 95 87 89	48 mos. 252 120 84	Total Federal State	2,670,234 58,222 2,612,012	5.9% -1.5 6.1
gravated assault rglary	37,566 101,050	72 75	54 48	Parole	Number of parolees	Percent change 1989-90
rčený ug	95,258	65	36	Total Federal	531,407 21,693	16.3% 1.3
rafficking ner	111,950 259,208	71 62	48 36	State	509,714	17.1
89: Federa	al prosecutio	ns for dr	ugs soar	1990: Execu	tioՌs average	2 per month
enses	Suspects prosecuted	Perce 1980	ent change, -89		<u>N</u>	umber of inmates
All blent operty ugs blic-order	58,160 86% 3,358 41 16,214 95 24,278 247		Under sentence White Black Other Number execut		2,356 1,375 943 38 23	
88: States	and localitie	es spend	88% of the	Nation's justic	e funds	
Total \$60,980,334,000 100% Federal 7,463,724,000 12			Police Judicial & legal s		55,660,000 46% 14,937,000 22	

## State and Federal prison population up 4% in first half of 1991



#### Prison population reaches record high

- The Nation's State and Federal prison population grew by 30,149 inmates — just under 4% — during the first half of the year to reach a record 804.524 men and women as of June 30, 1991.
- The 6-month increase, however, was well below the record 47,000 increase in prisoners recorded during the first half of 1989.

The 1991 increase equaled about 1,160 more inmates every week, compared to 1,642 per week in the first half of 1990 and more than 1,800 per week in the first half of 1989.

• The 12-month growth from June 1990 to June 1991 was 6.5% — an increase of just over 49,000 inmates. This is the lowest annual percentage increase since 1984.

#### During the first 6 months of 1991 the Federal prison population grew 3.1% versus 4% among the 50 States

 During the same time, prison populations grew— 5.1% in Western States 4.2% in the Northeast 3.5% in the South and Midwest.

California's 101,995 inmates at midyear mark the first time any State has topped 100,000.

- Double-digit half-year increases occurred in Rhode Island, 14.3% New Hampshire, 11.6% Nevada, 10.6% Colorado, 10%.
- Eight States had prisoner growth of at least 10% for the 12 months ending June 30. Five States recorded declines during this 1-year period.

In the first half of 1991 the number of female inmates in State and Federal prisons grew 4.5%, compared to a 3.9% increase for men

- As of June 30, women prisoners accounted for 5.7% of all prisoners nationwide.
- The number of prisoners per capita on June 30, 1991, also reached a record 303 sentenced offenders (inmates sentenced to a year or more in prison) held in State and Federal prisons per 100.000 residents.
- There were 33 sentenced female offenders in prison for every 100,000 females in the U.S. population.
- For males the incarceration rate was almost 18 times higher, 588 sentenced male prisoners for every 100,000 males.

Source: Prisoners at midyear 1991 (press release), BJS, October 1991.

# At the end of 1990 probation and parole agencies were supervising more than 3.2 million adults in the United States

The record 2,670,234 adult offenders on probation and 531,407 on parole were about 1.7% of all U.S. adults

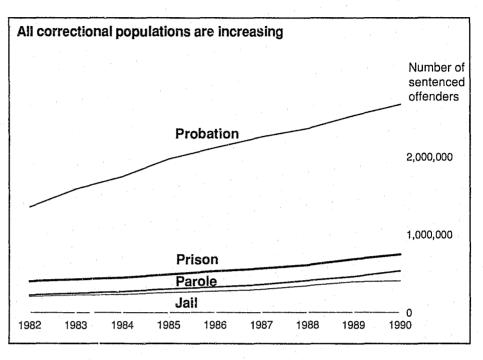
- The number of persons on probation in 1990 had increased 5.9% from 1989; the number on parole went up 16.3%.
- People serving a sentence in the community comprised nearly three-fourths of those under sentence, including inmates in local jails or State or Federal prisons.
- Overall, the population with a correctional status increased 7% from 1989 to 1990 and 44% from 1985 to 1990.
- On a given day in 1990 an estimated 1 of every 43 adults were under some form of correctional supervision: about 1 in every 24 men and 1 in every 162 women.

For States the number on probation at yearend 1990 was 6.1% more than the previous year's count; for the Federal probation system, the number decreased 1.5% from 59,106 to 58,222

- The States with the largest percentage increases were those with relatively small populations:
  Delaware (a 26% increase from 1989 to 1990),
  Rhode Island (25.6%)
  Oregon (18%)
  Montana (17.1%)
  Nebraska (16.1%).
- Six States and the District of Columbia reported percentage decreases in counts of persons serving sentences to probation, ranging from -18.2% in Massachusetts to -1.8% in Maryland.

## Nationally 1,443 persons were on probation out of every 100,000 adult residents

 Among States, Georgia had the highest ratio, 2,838 per 100,000, followed by Texas (2,538),



Delaware (2,430), Washington (2,353), Maryland (2,291), and Florida (2,093).

From 1989 to 1990 the parole population grew 74,604 persons, a 16.3% increase that resulted from more parolees in States in all four regions and in the Federal parole system

- Five States reported parole increases above 30% during 1990: Oklahoma, Oregon, Vermont, Arizona, and North Carolina. The parole populations in three States Rhode Island, North Dakota, and Florida decreased 10% or more.
- California's total of 91,379 admissions to parole supervision during the year was the largest of any State. Federal parole entries (1,790) were 2.7% of admissions nationwide.

Among jurisdictions, the District of Columbia had the highest number of parolees per 100,000 adult residents—1,091. Texas reported the second highest rate of 903 per 100,000.

Source: Probation and Parole 1990, November 1991, NCJ-125833.

## Personal and household victimizations fell by 3% in 1990

#### Victimization rates continue a downward trend that began a decade ago

- There were approximately 34.4 milion personal and household crimes in 1990, compared with 41.4 million in 1981.
- From 1973 to 1990, the rate of personal crimes (rape, robbery, assault, personal theft) fell by 24.5% and the rate for household crimes (burglary, household theft, motor vehicle theft) fell by 26.1%.

The National Crime Victimization Survey (NCVS) is conducted in a nationally representative sample of nearly 50,000 households whose residents who are 12 years old or older

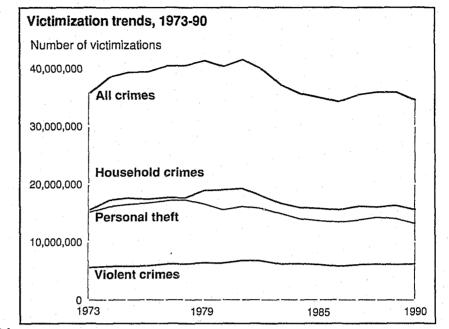
A household refers both to the dwelling unit and the people who inhabit it, and both completed and attempted crimes are included. The survey counts such crimes whether or not they are reported to law enforcement agencies.

Because the NCVS counts only crimes for which the victim can be interviewed, homicides are not counted. Their exclusion does not substantially alter the overall estimates.

#### The West has the highest rates for most crimes of any of the country's four major regions

- In 1990, the West had violent crime rates of 34.2 per 1,000 people, compared with 31.1 for the South 30.5 for the Midwest 21.8 for the Northeast.
- For the household crimes of burglary, motor vehicle theft, and household theft, the overall rates 199.8 per 1,000 households in the West

173.2 in the South 148.0 in the Midwest 119.3 in the Northeast.



#### More victimizations are now reported to police

- Between 1973 and 1990 the percentage of criminal victimizations that were reported to police increased from 32% of all crimes to 38%.
- In 1990, 47% of all assaults were reported to police, compared with 43% in 1989.
- Of the crimes measured by the National Crime Victimization Survey, motor vehicle theft is the crime most often reported to police: 75% of motor vehicle thefts were reported to police in 1990.

#### Victimization affects some more than others

- In 1990 there were -13 robberies for every 1,000 black inhabitants 4.5 for every 1,000 whites 8.4 for every 1,000 of other races.
- The assault rate was 63.5 per 1,000 people 16 to 19 years old 1.9 per 1,000 people 65 or older.
- Hispanics were victims of 13.9 robberies per 1,000 individuals versus 5 robberies per 1,000 non-Hispanic U.S. inhabitants.

Source: Criminal victimization 1990 (8pp), BJS Bulletin, October 1991, NCJ-130234.

# Number of Federal offenders convicted of drug offenses more than doubled from 1980 to 1990

# Convictions for Federal drug offenses increased 213% from 1980 to 1990

- The number of defendants convicted of Federal drug offenses rose from 5,135 in 1980 to 16,077 in 1990.
- Among Federal offenders convicted of drug offenses in 1990, 86%, were sentenced to prison. In 1980, 72% of convicted Federal drug offenders were sentenced to prison.
- The average prison sentence for drug offenders increased 72%, from 47 months in 1980 to 81 months in 1990.

## About a third of all Federal offenders were convicted of drug offenses in 1990

From 1980 to 1990, the percentage of convicted Federal offenders who were drug law violators rose from 17% to 33%.

# Almost half of all Federal offenders sentenced to prison in 1990 were convicted of drug offenses

From 1980 to 1990, the percentage of offenders who were convicted of drug offenses and sentenced to prison in Federal courts rose from 27% to 47%.

## Number of convicted Federal offenders increased 63% between 1980 and 1990

• In 1990, 48,730 persons were convicted of Federal offenses in U.S. district courts versus 29,943 in 1980.

## Federal drug convictions grew more than any other type of criminal conviction

Number of defendants convicted in cases terminated in U.S. district courts 20,000

15,000 Public-order offenses

10,000 Property offenses

Drug offenses

Violent offenses

1985

- In 1990, 60% of all persons convicted (29,430 offenders) were sentenced to a period of incarceration only or incarceration combined with a period of supervision.
- Prison sentence time for offenders convicted of all Federal offenses increased 30% between 1980 and 1990 from 44 months in 1980 to 57 months in 1990.

## Average time served in prison increased from 1985 to 1990

- For all prisoners sentenced in U.S. district courts and first released in 1990, the average time served was 19 months before first release versus 15 months for those first released in 1985.
- Drug offenders first released in 1990 served an average of 30 months versus 21 months for those first released in 1985.

Source: Federal criminal case processing, 1980-89 with preliminary data for 1990, October 1991, NCJ-130526.

## An estimated 400,000 students were victims of violent crime during a 6-month period in 1988 and 1989

#### An estimated 9% of students ages 12 to 19 were crime victims in or around their schools over a 6-month period

- 7% of all students were victims of property crime and 2% were victims of violent crime.
- Public school students were more likely to be crime victims than were private school students— 9% versus 7%.
- These findings come from a supplement to the National Crime Victimization Survey, interviewing more than 10,000 young people ages 12 to 19 from January through June 1989. All of these students had attended public or private school at some time during the 6 months preceding the survey.

#### Students in central cities were more likely than suburban students to fear attack at school and to avoid certain places

- About 24% of the black students in central cities. and 18% of the white students feared being attacked going to and from school.
- Among suburban youth, 15% of black students and 12% of white students feared attack going to and from school.
- Generally, students from families with low incomes were the most likely to fear being attacked at school, but violent crime victimization rates showed no consistent relationship to family income levels.
- Students whose families had moved twice or more during the previous 5 years were more likely to report being afraid of attack at school than were students who had moved less frequently.
- Public school students were substantially more likely than students in private schools to indicate some level of fear of attack at school.
- 6% of students said they avoided some place in or around their school because they thought someone might attack or harm them there. School restrooms were most often mentioned as places to avoid.

15% of students reported gangs at school				
Student characteristics	Total number of students	Percent of students reporting gangs		
Street gangs at school Present Not present Not known or not ascertained	3,300,826 17,041,519 1,211,747	15% 79 5		
Frequency of fights between gang members* Never Once or twice a year Once or twice a month Once or twice a week Almost every day Not ascertained	1,678,041 843,507 743,649 337,868 219,516 689,894	37% 19 16 7 5		

Note: Percentage distributions may not total 100% because of rounding.

\*Excludes cases in which the students said that there were no gangs at school.

#### Overall, 14% of white students, 20% of black students, and 32% of Hispanic students said there were gangs in their schools

- Among the students who said gangs were or might be found in their schools --37% said gang members never fought at school 19% said gang fights occurred once or twice a year 12% said gang fights happened at least once a week.
- Students who said their schools had gangs were about twice as likely as students from schools without gangs to be afraid of attack, both at school and on the way to or from school.
- When asked if they knew of attacks on or threats to a teacher at their school in the 6 months before the interview -

16% (3,468,631) of the students said yes 73% (15,639,976) said no 11% said they did not know.

> Source: School crime (18pp), October 1991, NCJ-131645.

## BJS reports on drugs and gangs in schools

## During 6 months in 1988-89, 2 out of 3 students reported availability of drugs at their school

Availability of drugs was reported more often by — public school students (70%) compared to private school students (52%)

• students who reported gangs were present at their school (78%) compared to students at schools where gangs were not present (66%).

Similar rates of drug availability were reported by—

- white students (69%) and black students (67%)
- students residing in cities (66%), suburban areas (67%), and nonmetropolitan areas (71%).

Students in schools where drugs were available were twice as likely to fear an attack at school than students where drugs were not available (25% versus 13%) and more likely to fear an attack going to or from school (16% versus 10%).

Many students reported that they could obtain either drugs or alcohol at or near their schools.

- 31% of students said alcohol could easily be obtained at or near their schools; another 47% said it was hard or impossible to get it there.
- 30% said marijuana was easy to obtain, whereas 43% said it was hard or impossible to get.
- 11% said cocaine was easy to obtain and 9% said crack was easy to obtain.

## 7 out of 10 students attended schools that had taken at least 1 drug prevention measure

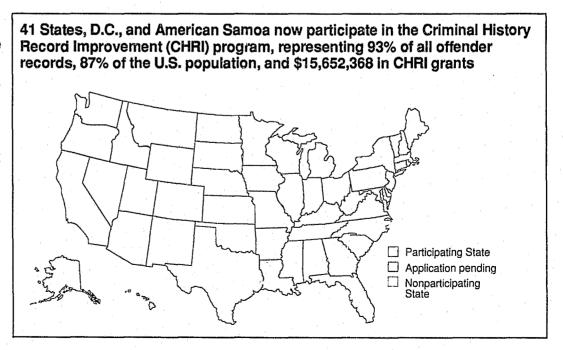
Drug prevention measures taken	Percent of students reporting
Locker searches	46%
Security guards	25
Hall patrols	71
Restroom checks	43
Other	10
No action taken	. 11

Note: Detail does not total 100% because respondents may report more than one measure.

Source: School crime (18pp), October 1991, NCJ-131645 (see order form, p. 12).

# Additional States join the Attorney General's program to improve criminal history records

All 50 States are expected to become active participants in the Criminal History Record Improvement (CHRI) program during fiscal year 1992. CHRI is designed to assist States in improving criminal history record information for use by criminaliustice and noncriminal-justice agencies (for example, restricting the sale of firearms to ineligible felons).




## New resources available to obtain information about drugs from Federal agencies

#### Toll-free telephone number provides new access to Federal drug clearinghouses

The Office of National Drug Control Policy has recently established the Federal Drug, Alcohol, and Crime Network to enhance access to Federal drug clearinghouses. The network was formed in cooperation with the Departments of Justice, Health and Human Services, Housing and Urban Development, and the Department of Education. The network serves as a single point of entry for seven Federal drug clearinghouses and information centers. By dialing 1-800-788-2800 a caller can be linked directly to the -

- National Clearinghouse for Alcohol and Drug Information
- Drugs & Crime Data Center & Clearinghouse
- Drug Abuse Information and Referral Hotline
- Drug Free Workplace Hotline
- Drug Information and Strategy Clearinghouse
- National AIDS Clearinghouse
- National Criminal Justice Reference Service.

Anyone seeking information about drugs, crime, and criminal justice may continue to call the Drugs & Crime Data Center & Clearinghouse at 1-800-666-3332.



#### Publications catalog highlights Federal drug resources

The Catalog of selected Federal publications on illegal drug and alcohol abuse is now available from the Drugs & Crime Data Center & Clearinghouse. Produced by the Inter-Agency Working Group of Federal Clearinghouses, this catalog presents a listing of free drug-related publications available from such agencies as-

- Bureau of Justice Statistics (DOJ)
- National Institute of Justice (DOJ)
- Bureau of Justice Assistance (DOJ)
- National Institute on Drug Abuse (HHS)
- Centers for Disease Control (HHS)
- Office for Drug-Free Neighborhoods (HUD)
- Department of Education.

The catalog is organized by subject area, including —

- community initiatives
- drug testing
- law enforcement
- special populations
- · treatment programs for offenders.

Descriptions of each publication are provided, along with order forms at the back of the catalog from each of the represented clearinghouses. The catalog also includes summaries of the resources and services offered by the Federal drug-related clearinghouses.

To obtain copies of the Catalog of selected Federal publications on illegal drug and alcohol abuse (45pp), 10/91, NCJ-132582, use order form on last


#### Help wanted

BJS has two statistician vacancies: GS-1530-9/11/12 (\$25,717-\$48,481) GS-1530-11/12/13 (\$31,116-\$57,650). Call Dr. Steven K. Smith, 202-307-0765, for more information.

## New BJS reports available from the Justice Statistics Clearinghouse

#### Sourcebook of criminal justice statistics, 1990

The Sourcebook presents a broad spectrum of criminal justice data using 670 tables. 9 figures. and 21 appendixes. Statistics from 154 sources are included. compiled in 6 groups: characteristics of the criminal justice system, public attitudes toward crime and criminal justice, nature and dis-




tribution of known offenses, characteristics and distribution of persons arrested, judicial processing of defendants, and persons under correctional supervision.

Order no. NCJ-130580.

#### Criminal victimization in the United States, 1989

This report presents findings from the National Crime Victimization Survey (NCVS) describing crime victimization in the United States for 1989. The 17th annual report presents data on the amount of crime that U.S. residents experience, on the characteristics of crime victims, and on the type




and cost of crime. Statistics are also included on how police responded to reported crimes and on the victim's perception of drug and alcohol use by violent offenders. Order no. NCJ-129391.

Criminal victimization in the United States: 1973-88 trends


National victimization trends from the NCVS over a 16-year period are presented in this report. Findings include the number of crime victimizations, the circumstances surrounding the victimization. and the costs of crime. A continuous measure of both reported and unreported crime is represented.

Order no. NCJ-129392.



#### Compendium of Federal justice statistics, 1988

This report provides the number of suspects received, prosecuted, convicted, and sentenced to prison as it follows the processing of suspects and defendants through the Federal justice system. It also contains data on sentence length and pretrial release for the Nation and individual judicial districts. This volume



is the fourth in an annual series prepared under the Bureau of Justice Statistics Federal Statistics Program.


Order no. NCJ-130474.

To order these BJS reports, use the order form on the last page or call the Justice Statistics Clearinghouse, 1-800-732-3277 (in the Washington D.C. metropolitan area dial 1-301-251-5500).

## BJS publishes new reports on corrections, spending and staffing

#### Correctional populations in the United States, 1989

This report contains data about jail facilities and populations. offenders on probation and parole, prisoners in State or Federal prisons, and prisoners under death sentence. The report also describes characteristics of local jail inmates — criminal history, drug and



alcohol use, and personal background — based on a 1989 survey. When appropriate, data are presented by State and region. The probation, jail, parole, prison, and capital punishment sections report the corrections population according to race. sex, and Hispanic origin. The capital punishment section also provides data on age, education, marital status, criminal history, and elapsed time since sentencing (NCJ-130445).

#### Census of local jails, 1988: Vols. I-V

This 5-volume set is based on a complete enumeration of the Nation's local jails on June 30, 1988. Volume I, Selected findings, methodology and summary tables (NCJ-127992), presents national and State-level findings and tables.

Volumes II-V contain detailed tabular information on individual lails by region:

II, The Northeast (NCJ-130759)

III. The Midwest (NCJ-130760)

IV. The South (NCJ-130761)

V, The West (NCJ-130762).


Each regional volume presents data for individual jails on capacity, court orders and consent decrees, detention status of inmates, average daily population, facility size, race and ethnicity of inmates, inmates held for other authorities, annual inmate movement, inmate deaths, jail detention authority, confinement unit space, facility age and planned changes, staff characteristics, expenditures, and work release, weekend sentence, and alternative programs.

#### Justice variable passthrough data, 1990: Anti-Drug Abuse Formula Grants

The Omnibus Crime Control and Safe Streets Act of 1968, as amended (Public Law 90-351), authorizes a formula grant program for drug law enforcement as part of the Edward Byrne State and Local Law Enforcement Assistance Program. The Bureau of Justice Assistance (BJA) of the U.S. Department of Justice administers the grant program. P.L. 90-351 includes a formula to determine the amount of each State's grant and requires the passthrough of funds to local governments. These variable passthrough (VPT) data are based on how much State and local governments spend for criminal justice from their own sources. In the past, BJS has analyzed VPT data for use in making the formula grants. This report contains the 1990 data for each State and comprehensive technical information about the VPT data (NCJ-133018).

#### Justice expenditure and employment in the United States, 1988

This report provides 73 tables of comprehensive data on spending for fiscal 1988 and personnel levels for October 1988 for Federal, State, and local governments in 6 sectors: police protection, judicial, legal services and prosecution, public defense, corrections, and other criminal jus-



tice areas. Data are presented on capital outlay and intergovernmental expenditure, employment, and payroll, by sector for each State government, for the aggregate of local governments by type (counties and municipalities) within each State, and for large city and county governments. Survey methodology is explained. Changes in data collection since 1979, definitions of terms, and questionnaires are included (NCJ-125619).

> To order these BJS reports, use the order form on the last page or call 1-800-732-3277 (in the D.C. metro area dial 1-301-251-5500).

## Order form

information on label:	INTROPTANIT
Name:	IMPORTANT Peel off label from back cover
	and put here. Make any
Title:	needed corrections at left.
Street/box:	
City, State, Zip:	Please send me 1 copy of —
Daytime phone:	O1. Criminal victimization, 1990 (Spp), BJS Bulletin, 10/91,
Organization & title or interest in criminal justice	NCJ-130234 (pp. 2, 5)
if you used home address above:	<ul> <li>02. Crime and the Nation's households, 1990 (8pp),</li> <li>BJS Builetin, 8/91, NCJ-130302 (p. 2)</li> </ul>
	O3. <i>Prisoners at midyear 1991</i> , (press release, 5pp), 10/91, NCJ-133281 (pp. 2, 3)
Mail to: BJS Justice Statistics Clearinghouse Box 6000, Rockville, MD 20850	<ul> <li>04. Jall Inmates, 1990 (5pp) BJS Bulletin, 6/91,</li> <li>NCJ-129756 (p. 2)</li> </ul>
Please put me on the BJS mailing list for —	<ul> <li>05. Felony sentences in State courts, 1988 (11pp),</li> <li>12/90, NCJ-126923 (p. 2)</li> </ul>
BJS National Update — A quarterly summary of new BJS data, programs, and information services and products.	06. Probation and parole, 1990 (8pp), BJS Bulletin, 11/91, NCJ-133285 (pp. 2, 4)
Law enforcement reports — National data on State and local police and sheriffs' departments: operations, equipment, personnel, salaries, spending, policies, and	O7. Federal criminal case processing, 1980-89, with preliminary data for 1990 (29pp), 10/91, NCJ-130526 (pp. 2, 6)
programs.  Federal statistics — Federal case processing, from	<ul> <li>08. Capital punishment 1990 (15pp), BJS Bulletin, 9/91, NCJ-131648 (p. 2)</li> </ul>
investigation through prosecution, adjudication, and corrections.	<ul> <li>09. Justice expenditure and employment, 1988,</li> <li>BJS Bulletin (13pp), 7/90, NCJ-123132 (pp. 2, 11)</li> </ul>
☐ Drugs and crime data — Sentencing and time served	10. School crime (18pp), 10/91, NCJ-131645 (pp. 7, 8)
by drug offenders, drug use at time of crime by jall inmates and State prisoners, and other quality data on drugs, crime, and criminal justice collected by BJS.	11. Catalog of selected Federal publications on illegal drug & alcohol abuse (45pp), 10/91, NCJ-132582 (p. 9)
Justice expenditure and employment data —	12. Sourcebook of criminal justice statistics, 1990 (790pp), 8/91, NCJ-130580 (p. 10)
Spending and staffing by Federal/State/local governments and by function (police, courts, etc.).	13. <i>Criminal victimization in the U.S., 1989</i> (142pp), 6/91, NCJ-129391 (p. 10)
☐ White-collar crime — Processing of Federal white-collar crime cases.	14. Criminal victimization in the U.S., 1973-88 trends (94pp), 7/91, NCJ-129392 (p. 10)
Privacy and security of criminal history information and information policy — New legislation; maintenance	☐ 15. Compendium of Federal Justice statistics, 1988 (119pp), 12/91, NCJ-130474 (p. 10)
and release of intelligence and investigative records; data quality issues.	☐ 16. Correctional populations in the United States, 1989 (175pp), 10/91, NCJ-130445 (p. 11)
☐ BJS Bulletins and Special Reports — Timely reports of the most current justice data.	☐ 17. Census of local jalls, 1988: Selected findings, methodology, and summary tables, Vol. I (36pp), 3/91, NCJ-127992 (p. 11)
Prosecution/adjudication in State courts — Case processing from prosecution through court disposition; State felony laws, felony sentencing, criminal defense, pretrial release.	Census of local jalls, 1988: Data for individual jalls in the—  18. Northeast, Vol. II (76pp), 9/91, NCJ-130759 (p. 11)  19. Midwest, Vol. III (256pp), 9/91, NCJ-130760 (p. 11)
Adult corrections — Results of sample surveys and censuses of jalls, prisons, parole, probation, and other corrections data.	<ul> <li>20. South, Vol. IV (416pp), 9/91, NCJ-130761 (p. 11)</li> <li>21. West Vol. V (152pp), 9/91, NCJ-130762 (p. 11)</li> <li>22. Justice variable passthrough data, 1990: Anti-drug</li> </ul>
corrections data.	abuse formula grants (8pp), 12/91, NCJ-133018 (p. 11)
National Crime Victimization Survey data — The only regular national survey of crime victims.	23. Justice expenditure and employment in the U.S., 1988 (158pp), 8/91, NCJ-125619 (p. 11)

#### **Bureau of Justice Statistics** reports

(Revised December 1991)

Call toll-free 800-732-3277 (local 301-251-5500) to order BJS reports, to be added to one of the BJS mailing lists, or to speak to a reference specialist in statistics at the Justice Statistics Clearinghouse, National Criminal Justice Reference Service, Box 6000, Rockville, MD 20850.

#### BJS maintains the following mailing

- Law enforcement reports (new)
- Drugs and crime data (new)
- Justice spending & employment White-collar crime
- National Crime Survey (annual)
- Corrections (annual)
- Courts (annual)
- Privacy and security of criminal history information and information policy
- Federal statistics (annual)
- BJS bulletins and special reports
- (approximately twice a month) Sourcebook of Criminal Justice Statistics (annual)

Single copies of reports are free; use NCJ number to order. Postage and handling are charged for bulk orders of single reports. For single copies of multiple titles, up to 10 titles are free; 11-40 titles \$10; more than 40, \$20; libraries call for special rates.

Public-use tapes of BJS data sets and other criminal justice data are available from the National Archive of Criminal Justice Data (formerly CJAIN), P.O. Box 1248, Ann Arbor, MI 48106 (toll-free 1-800-999-0960).

#### **National Crime Victimization Survey**

The Nation's two crime measures: Uniform Crime Reports and the National Crime Survey, NCJ-122705, 4/90

Criminal victimization in the U.S.: 1973-88 trends, NCJ-129392, 7/91 1989 (final), NCJ-129391, 6/91 1988 (final), NCJ-122024, 10/90

BJS special reports

Handgun crime victims, NCJ-123559, 7/90 Black victims, NCJ-122562, 4/90 Hispanic victims, NCJ-120507, 1/90 The redesigned National Crime Survey: Selected new data, NCJ-114746, 1/89 Motor vehicle theft, NCJ-109978, 3/88 Elderly victims, NCJ-107676, 11/87 Violent crime trends, NCJ-107217, 11/87 Robbery victims, NCJ-104638, 4/87

Violent crime by strangers and non-strangers, NCJ-103702, 1/87 Preventing domestic violence against

women, NCJ-102037, 8/86 Crime prevention measures, NCJ-100438,

The use of weapons in committing crimes, NCJ-99643, 1/86

Reporting crimes to the police, NCJ-99432, 12/85

The economic cost of crime to victims, NCJ-93450, 4/84

BJS bulletins

Criminal victimization 1990, NCJ-130234, 10/91

Crime and the Nation's households, 1990, NCJ-130302, 8/91

The crime of rape, NCJ-96777, 3/85 Household burglary, NCJ-96021, 1/85 Measuring crime, NCJ-75710, 2/81

BJS technical reports

New directions for the NCS, NCJ-115571.

Series crimes: Report of a field test, NCJ-104615, 4/87

School crime, NCJ-131645, 9/91 Teenage victims, NCJ-128129, 5/91 Female victims of violent crime, NCJ-126826, 1/91

Redesion of the National Crime Survey, NCJ-111457, 3/89

The seasonality of crime victimization, NC-1-111033 6/88

Crime and older Americans information package, NCJ-104569, 5/87, \$10 Victimization and fear of crime: World

perspectives, NCJ-93872, 1/85, \$9.15 The National Crime Survey: Working papers, Current and historical perspectives, vol. I, NGJ-75374, 8/82

Methodology studies, vol. II, NCJ-90307, 12/84

#### Corrections

BJS bulletins and special reports Capital punishment 1990, NCJ-131648, 9/91 Prisoners in 1990, NCJ-129198, 5/91 Women in prison, NCJ-127991, 4/91 Women in prison, NCJ-127991, 4/91
Violent State prison inmates and their victims, NCJ-124133, 7/90
Prison rule violators, NCJ-120344, 12/89
Recidivism of prisoners released in 1983,

NCJ-116261, 4/89

Drug use and crime: State prison inmate survey, 1986, NCJ-111940, 7/88

Time served in prison and on parole, 1984, NCJ-108544, 12/87 Profile of State prison inmates, 1986,

NGJ-109926, 1/88 Imprisonment in four countries, NCJ-103967, 2/87

Population density in State prisons, NCJ-103204, 12/86

State and Federal prisoners, 1925-85, NCJ-102494, 11/86 Prison admissions and releases, 1983,

NCJ-100582, 3/86 The prevalence of imprisonment, NCJ-93657, 7/85

Prisoners at midyear 1991 (press release),

NGJ-133281, 1091 Correctional populations in the United States: 1989, NGJ-130445, 10/91 1988, NGJ-124280, 3/91

Race of prisoners admitted to State and Federal institutions, 1926-86, NCJ-125618, 6/91 National corrections reporting program, 1985, NCJ-123522, 12/90

Historical statistics on prisoners in State and Federal institutions, yearend 1925-86, NCJ-111098, 6/88

1984 census of State adult correctional facilities, NCJ-105585, 7/87

Census of jalls and survey of Jail inmates BJS bulletins and special reports
Drugs and jail inmates, NCJ-130836, 8/91
Jail inmates, 1990, NCJ-129756, 6/91
Profile of jail inmates, 1989, NCJ-129097,

Jail inmates, 1989, NCJ-123264, 6/90 Population density in local jails, 1988, NCJ-122299, 3/90

Census of local jails, 1988 (BJS bulletin), NCJ-121101, 2/90

Jall inmates, 1987, NCJ-114319, 12/88 Drunk driving, NCJ-109945, 2/88 Jall inmates, 1986, NCJ-107123, 10/87

Census of local jails 1988: Summary and methodology, vol. I, NCJ-127992, 3/91

Data for individual jails in the Northeast, Midwest, South, West, vols. II-V, NCJ-130759-130762, 9/91

Census of local jails, 1983: Data for individual jails, Northeast, Midwest, South, West, vols. I-IV, NCJ-112796-9, 11/88 Selected findings, methodology, summary tables, vol. V, NCJ-112796, 11/88

#### Parole and probation

BJS bulletins

Probation and parole: 1990, NCJ-125833, 11/91 1989, NCJ-125833, 11/90 1988, NCJ-119970, 11/89

BJS special reports Recidivism of young parolees, NCJ-104916,

#### Children in custody

Census of public and private juvenile detention, correctional, and shelter facilities, 1975-85, NCJ-114065, 6/89 Survey of youth in custody, 1987 (special report), NCJ-113365, 9/88

#### Law enforcement management

BJS bulletins and special reports State and local police departments, 1990, NCJ-133284, 12/91

Sheriffs' departments, 1990, NCJ-133283, 12/91

Profile of state and local law enforcement agencies, 1987, NCJ-113949, 3/89

#### Expenditure and employment

BJS bulletins

Justice expenditure and employment: 1988, NCJ-124132, 7/90

Anti-drug abuse formula grants: Justice variable pass-through data, 1988 (BJS technical report), NCJ-120070, 3/90
Justice expenditure and employment:

1988 (full report), NCJ-125519, 8/91 1985 (full report), NCJ-106356, 8/89 Extracts, 1984, 1985, 1986, NCJ-124139, 8/91

#### Courts

BJS bulletins

Pretrial release of felony defendants, 1988,

NCJ-127202, 2/91 Felony sentences in State courts, 1988. NCJ-126923, 12/90

Criminal defense for the poor, 1986, NCJ-112919, 9/88

State felony courts and felony laws, NCJ-106273, 8/87

The growth of appeals: 1973-83 trends, NCJ-96381, 2/85 Case filings in State courts 1983, NCJ-95111, 10/84

BJS special reports

Felony case processing in State courts, 1986, NCJ-121753, 2/90 Felony case-processing time, NCJ-101985,

Felony sentencing in 18 local jurisdictions,

NCJ-97681, 6/85

Felons sentenced to probation in State courts, 1986, NCJ-124944, 11/90 Felony defendants in large urban counties, 1988, NCJ-122385, 4/90

1988, NCJ-122303, 4/90 Profile of felons convicted in State courts, 1986, NCJ-120021, 1/90 Sentencing outcomes in 28 felony courts, NCJ-105743, 8/87

The prosecution of felony arrests: 1987, NCJ-124140, 9/90

Felony laws of the 50 States and the District of Columbia, 1986, NCJ-105066, 2/88, \$14.60 State court model statistical dictionary: Supplement, NCJ-98326, 9/85 1st edition, NCJ-62320, 9/80

#### Privacy and security

Compendium of State privacy and security legislation:

1989 overview, NCJ-121157, 5/90 1987 overview, NCJ-111097, 9/88 1989 full report (1, 500 pages, microfiche \$2, hard copy \$145), NCJ-121158, 9/90

Criminal justice information policy: Forensic DNA analysis: Issues, NCJ-128567,

Statutes requiring use of criminal history record information, NCJ-129896, 6/91 Survey of criminal history information systems, NCJ-125620, 3/91

Original records of entry, NCJ-125626, 12/90

BJS/SEARCH conference proceedings: Criminal justice in the 1990's: The future of information management, NCJ-121697, 5/90

Juvenile and adult records: One system, one record?, NCJ-114947, 1/90 Open vs. confidential records, NCJ-113560, 1/88 Strategies for improving data quality,

NCJ-115339, 5/89

Public access to criminal history record information, NCJ-111458, 11/88 Juvenile records and recordkeeping systems, NCJ-112815, 11/88
Automated fingerprint identification

systems: Technology and policy issues, NCJ-104342, 4/87 Criminal justice "hot" files, NCJ-101850,

12/86

#### Drugs & crime data

Catalog of selected Federal publications on illegal drug and alcohol abuse, NCJ-132582, 10/91

Drugs and crime facts, 1990, NCJ-128662, 8/91 State drug resources: A national directory. NCJ-122582, 5/90

Federal drug data for national policy, NCJ-122715, 4/90

Drugs and crime facts, 1989, NCJ-121022,

#### Computer crime

BJS special reports Electronic fund transfer: fraud, NCJ-96666, 3/85 and crime, NCJ-92650, 2/84

Electronic fund transfer systems fraud, NCJ-100461, 4/86

Expert witness manual, NCJ-77927, 9/81,

#### Federal justice statistics

Compendium of Federal justice statistics: 1988, NCJ-130474, 12/91 1986, NCJ-125617, 1/91 1985, NCJ-123560, 8/90

Federal criminal case processing, 1980-89, with preliminary data for 1990, NCJ-130526, 10/91

The Federal civil justice system (BJS bulletin), NCJ-104769, 8/87

Federal offenses and offenders BJS special reports

Immigration offenses, NCJ-124546, 8/90 Federal criminal cases, 1980-87, NCJ-118311, 7/89

Drug law violators, 1980-86, NCJ-111763, 6/88

Pretrial release and detention: The Bail Reform Act of 1984, NCJ-109929, 2/88 White-collar crime, NCJ-106876, 9/87

#### General

BJS bulletins and special reports BJS telephone contacts, '91, NCJ-130133, 7/91

Tracking offenders, 1988, NCJ-129861, 6/91 Tracking offenders, 1987, NCJ-125315, 10/90 Criminal cases in five States, 1983-86, NCJ-118798, 9/89

International crime rates, NCJ-110776, 5/88

BJS national update: Jan. '92, NCJ-133097, 12/91 Oct. '91, NCJ-131778, 10/91 July '91, NCJ-129863, 7/91

Sourcebook of criminal justice statistics, 1990, NCJ-130580, 9/91 BJS program application kit, fiscal 1991,

NCJ-128413, 3/91 Violent crime in the United States.

NCJ-127855, 3/91 Attorney General's program for improving the Nation's criminal history records and identifying felons who attempt to purchase

firearms, NCJ-128131, 3/91 BJS data report, 1989, NCJ-121514, 1/91 Publications of BJS, 1985-89: Microfiche library, PRO30014, 5/90, \$190 Bibliography, TBO030013, 5/90, \$17.50

Publications of BJS, 1971-84: Microfiche library, PRO30012, 10/86, \$203 Bibliography, TBO30012, 10/86, \$17.50

1990 directory of automated criminal justice information systems, Vol. 1, Corrections, \$10.60; 2, Courts, \$11.50; 3, Law enforcement, free; 4, Probation and parole, \$11.50; 5, Prosecution, \$11.50; NCJ-12226-30, 5/90

BJS annual report, fiscal 1988, NCJ-115749, 4/89


Report to the Nation on crime and justice: Second edition, NCJ-105506, 6/88 Technical appendix, NCJ-112011, 8/88
Criminal justice microcomputer guide and software catalog, NCJ-112178, 8/88 National survey of crime severity, NCJ-96017,

#### See order form on last page

## New BJS reports available from the Justice Statistics Clearinghouse

#### Sourcebook of criminal justice statistics, 1990

The Sourcebook presents a broad spectrum of criminal justice data using 670 tables, 9 figures. and 21 appendixes. Statistics from 154 sources are included, compiled in 6 groups: characteristics of the criminal justice system, public attitudes toward crime and criminal justice, nature and dis-




tribution of known offenses, characteristics and distribution of persons arrested, judicial processing of defendants, and persons under correctional supervision.

Order no. NCJ-130580.

#### Criminal victimization in the United States, 1989


This report presents findings from the National Crime Victimization Survey (NCVS) describing crime victimization in the United States for 1989. The 17th annual report presents data on the amount of crime that U.S. residents experience, on the characteristics of crime victims, and on the type



and cost of crime. Statistics are also included on how police responded to reported crimes and on the victim's perception of drug and alcohol use by violent offenders. Order no. NCJ-129391.

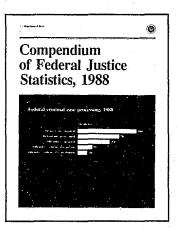
#### Criminal victimization in the United States: 1973-88 trends

National victimization trends from the NCVS over a 16-year period are presented in this report. Findings include the number of crime victimizations, the circumstances surrounding the victimization. and the costs of crime. A continuous measure of both reported and unreported crime is represented. Order no. NCJ-129392.



#### Compendium of Federal justice statistics, 1988

This report provides the number of suspects received, prosecuted, convicted, and sentenced to prison as it follows the processing of suspects and defendants through the Federal justice system. It also contains data on sentence length and pretrial release for the Nation and individual judicial districts. This volume



is the fourth in an annual series prepared under the Bureau of Justice Statistics Federal Statistics Program.


Order no. NCJ-130474.

To order these BJS reports, use the order form on the last page or call the Justice Statistics Clearing-house, 1-800-732-3277 (in the Washington D.C. metropolitan area dial 1-301-251-5500).

## BJS publishes new reports on corrections, spending and staffing

#### Correctional populations in the United States, 1989

This report contains data about jail facilities and populations. offenders on probation and parole, prisoners in State or Federal prisons, and prisoners under death sentence. The report also describes characteristics of local iail inmates — criminal history, drug and



alcohol use, and personal background — based on a 1989 survey. When appropriate, data are presented by State and region. The probation, jail. parole, prison, and capital punishment sections report the corrections population according to race, sex, and Hispanic origin. The capital punishment section also provides data on age, education, marital status, criminal history, and elapsed time since sentencing (NCJ-130445).

#### Census of local jails, 1988: Vols. I-V

This 5-volume set is based on a complete enumeration of the Nation's local jails on June 30, 1988. Volume I, Selected findings, methodology and summary tables (NCJ-127992), presents national and State-level findings and tables.

Volumes II-V contain detailed tabular information on individual jails by region:

II, The Northeast (NCJ-130759) III. The Midwest (NCJ-130760)

IV, The South (NCJ-130761)

V, The West (NCJ-130762).


Each regional volume presents data for individual jails on capacity, court orders and consent decrees, detention status of inmates, average daily population, facility size, race and ethnicity of inmates, inmates held for other authorities, annual inmate movement, inmate deaths, jail detention authority, confinement unit space, facility age and planned changes, staff characteristics, expenditures, and work release, weekend sentence, and alternative programs.

#### Justice variable passthrough data, 1990: Anti-Drug Abuse Formula Grants

The Omnibus Crime Control and Safe Streets Act of 1968, as amended (Public Law 90-351), authorizes a formula grant program for drug law enforcement as part of the Edward Byrne State and Local Law Enforcement Assistance Program. The Bureau of Justice Assistance (BJA) of the U.S. Department of Justice administers the grant program. P.L. 90-351 includes a formula to determine the amount of each State's grant and requires the passthrough of funds to local governments. These variable passthrough (VPT) data are based on how much State and local governments spend for criminal justice from their own sources. In the past, BJS has analyzed VPT data for use in making the formula grants. This report contains the 1990 data for each State and comprehensive technical information about the VPT data (NCJ-133018).

#### Justice expenditure and employment in the United States, 1988

This report provides 73 tables of comprehensive data on spending for fiscal 1988 and personnel levels for October 1988 for Federal, State, and local governments in 6 sectors: police protection, judicial, legal services and prosecution, public defense, corrections. and other criminal jus-



tice areas. Data are presented on capital outlay and intergovernmental expenditure, employment, and payroll, by sector for each State government, for the aggregate of local governments by type (counties and municipalities) within each State, and for large city and county governments. Survey methodology is explained. Changes in data collection since 1979, definitions of terms, and questionnaires are included (NCJ-125619).

To order these BJS reports, use the order form on the last page or call 1-800-732-3277 (in the D.C. metro area dial 1-301-251-5500).

## Order form

Make corrections to label here after crossing out wrong information on label:	IMPORTANT
Name:	Peel off label from back cover
Title:	and put here. Make any
Agency:	needed corrections at left.
Street/box:	
City, State, Zip:	Please send me 1 copy of —
Daytime phone:	O1. Criminal victimization, 1990 (8pp), BJS Bulletin, 10/91,
Organization & title or interest in criminal justice	NCJ-130234 (pp. 2, 5)
if you used home address above:	<ul> <li>02. Crime and the Nation's households, 1990 (8pp),</li> <li>BJS Bulletin, 8/91, NCJ-130302 (p. 2)</li> </ul>
	<ul> <li>03. Prisoners at midyear 1991, (press release, 5pp), 10/91,</li> <li>NCJ-133281 (pp. 2, 3)</li> </ul>
Mail to: BJS Justice Statistics Clearinghouse Box 6000, Rockville, MD 20850	<ul> <li>04. Jall Inmates, 1990 (5pp) BJS Bulletin, 6/91,</li> <li>NCJ-129756 (p. 2)</li> </ul>
Please put me on the BJS mailing list for —	<ul> <li>05. Felony sentences in State courts, 1988 (11pp),</li> <li>12/90, NCJ-126923 (p. 2)</li> </ul>
☐ BJS National Update — A quarterly summary of new BJS data, programs, and information services and products.	O6. Probation and parole, 1990 (8pp), BJS Bulletin, 11/91, NCJ-133285 (pp. 2, 4)
Law enforcement reports — National data on State and local police and sheriffs' departments: operations, equipment, personnel, salaries, spending, policies, and	<ul> <li>07. Federal criminal case processing, 1980-89, with preliminary data for 1990 (29pp), 10/91,</li> <li>NCJ-130526 (pp. 2, 6)</li> </ul>
programs.	08. Capital punishment 1990 (15pp), BJS Bulletin, 9/91,
Federal statistics — Federal case processing, from investigation through prosecution, adjudication, and corrections.	NCJ-131648 (p. 2)  09. <i>Justice expenditure and employment, 1988</i> ,  BJS Bulletin (13pp), 7/90, NCJ-123132 (pp. 2, 11)
☐ Drugs and crime data — Sentencing and time served	10. School crime (18pp), 10/91, NCJ-131645 (pp. 7, 8)
by drug offenders, drug use at time of crime by jall inmates and State prisoners, and other quality data on drugs, crime, and criminal justice collected by BJS.	11. Catalog of selected Federal publications on illegal drug & alcohol abuse (45pp), 10/91, NCJ-132582 (p. 9)
☐ Justice expenditure and employment data —	12. Sourcebook of criminal justice statistics, 1990 (790pp), 8/91, NCJ-130580 (p. 10)
Spending and staffing by Federal/State/local governments and by function (police, courts, etc.).	<ul> <li>13. Criminal victimization in the U.S., 1989 (142pp),</li> <li>6/91, NCJ-129391 (p. 10)</li> </ul>
☐ White-collar crime — Processing of Federal white-collar crime cases.	14. Criminal victimization in the U.S., 1973-38 trends (94pp), 7/91, NCJ-129392 (p. 10)
Privacy and security of criminal history information and information policy — New legislation; maintenance	15. Compendium of Federal Justice statistics, 1988 (119pp), 12/91, NCJ-130474 (p. 10)
and release of intelligence and investigative records; data quality issues.	16. Correctional populations in the United States, 1989 (175pp), 10/91, NCJ-130445 (p. 11)
☐ BJS Bulletins and Special Reports — Timely reports of the most current justice data.	17. Census of local jalis, 1988: Selected findings, methodology, and summary tables, Vol. I (36pp), 3/91, NCJ-127992 (p. 11)
Prosecution/adjudication in State courts — Case processing from prosecution through court disposition; State felony laws, felony sentencing, criminal defense, pretrial release.	Census of local jalls, 1988: Data for individual jalls in the—  18. Northeast, Vol. II (76pp), 9/91, NCJ-130759 (p. 11)  19. Midwest, Vol. III (256pp), 9/91, NCJ-130760 (p. 11)  20. South, Vol. IV (416pp), 9/91, NCJ-130761 (p. 11)
Adult corrections — Results of sample surveys and censuses of jails, prisons, parole, probation, and other	21. West Vol. V (152pp), 9/91, NCJ-130762 (p. 11)  22. Justice variable passthrough data, 1990: Anti-drug
corrections data.	abuse formula grants (8pp), 12/91, NCJ-133018 (p. 11)
☐ National Crime Victimization Survey data — The only regular national survey of crime victims.	23. Justice expenditure and employment in the U.S., 1988 (158pp), 8/91, NCJ-125619 (p. 11)

#### **Bureau of Justice Statistics** reports

(Revised December 1991)

Call toll-free 800-732-3277 (local 301-251-5500) to order BJS reports, to be added to one of the BJS mailing lists, or to speak to a reference specialist in statistics at the Justice Statistics Clearinghouse, National Criminal Justice Reference Service, Box 6000, Rockville, MD 20850.

#### BJS maintains the following mailing lists:

- Law enforcement reports (new)
- Drugs and crime data (new)
- Justice spending & employment
- White-collar crime
- National Crime Survey (annual)
- Corrections (annual) Courts (annual)
- Privacy and security of criminal history information and information policy Federal statistics (annual)
- BJS bulletins and special reports
- (approximately twice a month) Sourcebook of Criminal Justice Statistics (annual)

Single coples of reports are free; use NCJ number to order. Postage and handling are charged for bulk orders of single reports. For single copies of multiple titles, up to 10 titles are free; 11-40 titles \$10; more than 40, \$20; libraries call for special rates.

Public-use tapes of BJS data sets and other criminal justice data are available from the National Archive of Criminal Justice Data (formerly CJAIN), P.O. Box 1248, Ann Arbor, MI 48106 (toll-free 1-800-999-0960).

#### **National Crime Victimization Survey**

The Nation's two crime measures: Uniform Crime Reports and the National Crime Survey, NCJ-122705, 4/90

Criminal victimization in the U.S.: 1973-88 trends, NCJ-129392, 7/91 1989 (final), NCJ-129391, 6/91 1988 (final), NCJ-122024, 10/90

BJS special reports US special reports
Handgun crime victims, NCJ-123559, 7/90
Black victims, NCJ-122562, 4/90
Hispanic victims, NCJ-120507, 1/90
The redesigned National Crime Survey:
Selected new data, NCJ-114746, 1/89
Motor vehicle theft, NCJ-109978, 3/88
Elderly victims, NCJ-107676, 11/87
Violent crime trends, NCJ-107217, 11/87
Robbery victims, NCJ-104638, 4/87
Violent crime by strangers and nonstrangers, NCJ-103702, 1/87
Preventing domestic violence against
women, NCJ-102037, 8/86
Crime prevention measures, NCJ-100438,

Crime prevention measures, NCJ-100438,

The use of weapons in committing crimes, NCJ-99643, 1/86 Reporting crimes to the police, NCJ-99432,

The economic cost of crime to victims, NCJ-93450, 4/84

BJS builetins

Criminal victimization 1990, NCJ-130234,

Crime and the Nation's households, 1990, NCJ-130302, 8/91

The crime of rape, NCJ-96777, 3/85 Household burglary, NCJ-96021, 1/85 Measuring crime, NCJ-75710, 2/81

BJS technical reports New directions for the NCS, NCJ-115571,

Series crimes: Report of a field test, NCJ-104615, 4/87

School crime, NCJ-131645, 9/91 Teenage victims, NCJ-128129, 5/91 Female victims of violent crime, NCJ-126826, 1/91

Redesign of the National Crime Survey. NCJ-111457, 3/89

The seasonality of crime victimization.

NCJ-111033, 6/88
Crime and older Americans information package, NCJ-104569, 5/87, \$10
Victimization and fear of crime: World

perspectives, NCJ-93872, 1/85, \$9,15 The National Crime Survey: Working papers, Current and historical perspectives, vol. I, NGJ-75374, 8/82

Methodology studies, vol. II, NCJ-90307, 12/84

#### Corrections

BJS bulletins and special reports
Capital punishment 1990, NCJ-131648, 9/91
Prisoners in 1990, NCJ-129198, 5/91
Women in prison, NCJ-127991, 4/91

Violent State prison inmates and their victims, NCJ-124133, 7/90
Prison rule violators, NCJ-120344, 12/89

Recidivism of prisoners released in 1983, NCJ-116261, 4/89

Drug use and crime: State prison inmate survey, 1986, NCJ-111940, 7/88 Time served in prison and on parole, 1984, NCJ-108544, 12/87

Profile of State prison inmates, 1986, NCJ-109926, 1/88

Imprisonment in four countries, NCJ-103967, 2/87

Population density in State prisons, NCJ-103204, 12/86

State and Federal prisoners, 1925-85, NCJ-102494, 11/86

Prison admissions and releases, 1983, NCJ-100582, 3/86

The prevalence of imprisonment, NCJ-93657, 7/85

Prisoners at midyear 1991 (press release), NCJ-133281, 10/91 Correctional populations in the United States: 1989, NCJ-130445, 10/91 1988, NCJ-124280, 3/91

Race of prisoners admitted to State and Federal institutions, 1926-86, NCJ-125618, 6/91 National corrections reporting program,

1985, NCJ-123522, 12/90 Historical statistics on prisoners in State and Federal institutions, yearend 1925-86, NCJ-111098, 6/88

1984 census of State adult correctional facilities, NCJ-105585, 7/87

Census of jails and survey of jail inmates BJS bulletins and special reports Drugs and jail inmates, NCJ-130836, 8/91 Jail inmates, 1990, NCJ-129756, 6/91 Profile of jail inmates, 1989, NCJ-129097,

Jail inmates, 1989, NCJ-123264, 6/90 Population density in local jails, 1988,

NCJ-122299, 3/90

NCJ-122299, 3/90 Census of local jails, 1988 (BJS bulletin), NCJ-121101, 2/90 Jail inmates, 1987, NCJ-114319, 12/88 Drunk driving, NCJ-109945, 2/88 Jail inmates, 1986, NCJ-107123, 10/87

Census of local jails 1988:

Summary and methodology, vol. I, NCJ-127992, 3/91 Data for individual jails in the Northeast, Midwest, South, West, vols. II-V, NCJ-130759-130762, 9/91

Census of local jails, 1983: Data for individual jalls, Northeast, Midwest, South, West, vols. I-IV, NCJ-112796-9, 11/88 Selected findings, methodology, summary tables, vol. V, NCJ-112796, 11/88

#### Parole and probation

BJS bulletins

Probation and parole: 1990, NCJ-125833, 11/91 1989, NCJ-125833, 11/90 1988, NCJ-119970, 11/89

BJS special reports Recidivism of young parolees, NCJ-104916,

#### Children in custody

Census of public and private juvenile detention, correctional, and shelter facilities, 1975-85, NCJ-114065, 6/89 Survey of youth in custody, 1987 (special report), NCJ-113365, 9/88

#### Law enforcement management

BJS bulletins and special reports State and local police departments, 1990, NCJ-133284, 12/91

Sherilis' departments, 1990, NCJ-133283,

Profile of state and local law enforcement agencies, 1987, NCJ-113949, 3/89

#### Expenditure and employment

BJS bulletins

Justice expenditure and employment: 1988, NCJ-124132, 7/90

Anti-drug abuse formula grants: Justice variable pass-through data, 1988 (BJS technical report), NCJ-120070, 3/90 Justice expenditure and employment:

1988 (full report), NCJ-125619, 8/91 1985 (full report), NCJ-106356, 8/89 Extracts, 1984, 1985, 1986, NCJ-124139, 8/91

#### Courts

BJS bulletins

Pretrial release of felony defendants, 1988,

NCJ-127202, 2/91 Felony sentences in State courts, 1988,

NCJ-126923, 12/90 Criminal defense for the poor, 1986,

NCJ-112919, 9/88 State felony courts and felony laws, NCJ-106273, 8/87

The growth of appeals: 1973-83 trends, NCJ-96381, 2/85

Case filings in State courts 1983, NCJ-95111, 10/84

BJS special reports

Felony case processing in State courts, 1986, NCJ-121753, 2/90

Felony case-processing time, NCJ-101985,

Felony sentencing in 18 local jurisdictions, NCJ-97681, 6/85

Felons sentenced to probation in State courts, 1986, NCJ-124944, 11/90

Felony defendants in large urban counties, 1988, NCJ-122385, 4/90 Profile of felons convicted in State courts, 1986, NCJ-120021, 1/90

Sentencing outcomes in 28 felony courts, NCJ-105743, 8/87

The prosecution of felony arrests: 1987, NCJ-124140, 9/90

Felony laws of the 50 States and the District of Columbia, 1986, NCJ-105066, 2/88, \$14.60 State court model statistical dictionary: Supplement, NCJ-98326, 9/85 1st edition, NCJ-62320, 9/80

#### Privacy and security

Compendium of State privacy and security legislation:

1989 overview, NCJ-121157, 5/90 1987 overview, NCJ-111097, 9/88 1989 full report (1, 500 pages, microfiche \$2, hard copy \$145), NCJ-121158, 9/90

Criminal justice information policy: Forensic DNA analysis: Issues, NCJ-128567,

Statutes requiring use of criminal history record information, NCJ-129896, 6/91 Survey of criminal history information systems, NCJ-125620, 3/91

Original records of entry, NCJ-125626,

BJS/SEARCH conference proceedings: Criminal justice in the 1990's: The future of information management. NCJ-121697, 5/90

Juvenile and adult records: One system, one record?, NCJ-114947, 1/90 Open vs. confidential records, NCJ-113560, 1/88

Strategies for Improving data qua'ity, NCJ-115339, 5/89 Public access to criminal history record information, NCJ-111458, 11/88

Juvenile records and recordkeeping

systems, NCJ-112815, 11/88
Automated fingerprint identification
systems: Technology and policy issues, NCJ-104342, 4/87

Criminal justice "hot" files, NCJ-101850,

#### Drugs & crime data

Catalog of selected Federal publications on illegal drug and alcohol abuse, NCJ-132582, 10/91

Drugs and crime facts, 1990, NCJ-128662, 8/91 State drug resources: A national directory, NCJ-122582, 5/90

Federal drug data for national policy, NCJ-122715, 4/90

Drugs and crime facts, 1989, NCJ-121022,

#### Computer crime

BJS special reports Electronic fund transfer: traud, NCJ-96666, 3/85 and crime, NCJ-92650, 2/84

Electronic fund transfer systems fraud, NCJ-100461, 4/86

Expert witness manual, NCJ-77927, 9/81, \$11.50

#### Federal justice statistics

Compendium of Federal justice statistics: 1988, NCJ-130474, 12/91 1986, NCJ-125617, 1/91 1985, NCJ-123560, 8/90

Federal criminal case processing, 1980-89, with preliminary data for 1990, NCJ-130526,

The Federal civil justice system (BJS bulletin), NCJ-104769, 8/87

Federal offenses and offenders BJS special reports Immigration offenses, NCJ-124546, 8/90 Federal criminal cases, 1980-87, NCJ-118311, 7/89

Drug law violators, 1980-86, NCJ-111763,

Pretrial release and detention: The Bail Reform Act of 1984, NCJ-109929, 2/88 White-collar crime, NCJ-106876, 9/87

#### General

BJS bulletins and special reports BJS telephone contacts, '91, NCJ-130133, 7/91

Tracking offenders, 1988, NCJ-129861, 6/91 Tracking offenders, 1987, NCJ-125315, 10/90 Criminal cases in five States, 1983-86, NCJ-118798, 9/89

International crime rates, NCJ-110776, 5/88

BJS national update: Jan. '92, NCJ-133097, 12/91 Oct. '91, NCJ-131778, 10/91

July '91, NCJ-129863, 7/91 Sourcebook of criminal justice statistics, 1990,

NCJ-130580, 9/91 BJS program application kit, fiscal 1991,

NCJ-128413, 3/91 Violent crime in the United States,

NCJ-127855, 3/91 Attorney General's program for improving the Attorney General's program for improving the Nation's criminal history records and identifying felons who attempt to purchase firearms, NCJ-128131, 3/91
BJS data report, 1989, NCJ-121514, 1/91
Publications of BJS, 1985-89:
Microfiche library, PRO30014, 5/90, \$190
Bibliography, TBO030013, 5/90, \$17.50

Publications of BJS, 1971-84: Microfiche library, PRO30012, 10/86, \$203 Bibliography, TBO30012, 10/86, \$17.50

1990 directory of automated criminal justice Information systems, Vol. 1, Corrections, \$10.60; 2, Courts, \$11.50; 3, Law enforcement, free; 4, Probation and parole, \$11.50; 5, Prosecution, \$11.50; NCJ-12226-30, 5/90

BJS annual report, fiscal 1988, NCJ-115749, 4/89

4/89
Report to the Nation on crime and justice: Second edition, NCJ-105506, 6/88
Technical appendix, NCJ-112011, 8/88
Criminal justice microcomputer guide and software catalog, NCJ-112178, 8/88 National survey of crime severity, NCJ-96017,

### See order form on last page

# Crime and Justice Data call 1-800-732-3277

(1-301-251-5500 local)

Justice Statistics Clearinghouse Box 6000 Rockville, MD 20850

Or call the BJS electronic bulletin board for the latest releases:

1-301-738-8895

# Drugs and Crime Data call . 1-800-666-3332

Drugs & Crime Data Center & Clearinghouse 1600 Research Boulevard Rockville, MD 20850

BULK RATE
POSTAGE & FEES PAID
DOJ/BJS
Permit No. G-91